

# **EASTERN SUBURBS FOOTBALL ASSOCIATION NOTICE OF ANNUAL GENERAL MEETING**

Dear Member Clubs, Directors and Life Members;

Pursuant to Sections 22 and 24 of the Constitution of the Eastern Suburbs Football Association Incorporated, notice is hereby given for the Annual General Meeting [AGM] of the Eastern Suburbs Football Association Incorporated:

DATE: Monday 14 December 2020

VENUE: The Juniors Malabar, Club House, Level 1

TIME: 7:00pm

# The order of business at the Annual General Meeting shall be:

- 1. Apologies.
- 2. The reading and adoption of the Minutes of the previous Annual General Meeting.
- 3. Consideration and adoption of the Annual Reports and Financial Statements.
- 4. Election of officials for following year.
  - Election of directors
  - Election of members of the Hall of Fame or Life Members (if any)
- 5. Consideration of any motion of which due notice has been given.
- 6. Award of the Ted Simmons Junior Football Medal.
- 7. Close of meeting.

Regards,

**Bill Kostandas** 

General Manager, Eastern Suburbs Football Association Inc.

# TABLE OF CONTENTS

- **Key Personnel**
- 05 President's Report
- 07 General Manager's Report
- 09 Financial Report Cover page
- Members Financial Dashboard 10
- 12 **Audited Accounts**
- Director Technical Development and Coaching 36 and Technical Director's Coaching Report
- MiniRoos and Junior Football Director's Report
- Junior Football Competitions Coordinator's Report 40
- 42 Senior Football Director's Report
- Senior Football Competitions Coordinator's Report
- Disciplinary Report 47
- 48 Referees Coordinator's Report
- League Tables 50
- **Association Statistics**
- Partners, Special Thanks







"Often, what defines an organisation is its ability to bounce back from the unexpected. The events of this season were certainly unexpected! Ranging from Covid-19 to illness to key staff, ESFA as an organisation had some disruptive events thrown our way; and I couldn't be prouder of the way that we reacted, pivoted and got the job done. As Charles Darwin noted, 'it is not the strongest of the species that survives, nor the most intelligent that survives'. It is the one that is most adaptable to change"

# **KEY PERSONNEL**

### **PATRONS**

Federal Member for Kingsford Smith:

Matt Thistlethwaite

Federal Member for Sydney: Tanya Plibersek
Federal Member for Wentworth: Dave Sharma
State Member for Coogee: Dr. Marjorie O'Neill
State Member for Maroubra: Michael Daley
Mayor of City of Randwick: Cr.Danny Said
Mayor of Waverley Council: Cr. Paula Masselos

Mayor of Woollahra Municipal Council:

Cr. Susan Wynne

# **BOARD OF DIRECTORS**

President:

Scott Sadler (until February 2020) Nigel Singh (from February 2020)

Treasurer: Adam Hartas

Junior Football Director: Glen Overton
Senior Football Director: Jaleh Shafie
MiniRoos Football Director: Glen Overton
Director of Technical Development and

**Coaching:** Andrew Field **Director:** Roy Belcher **Director:** John Harris

### **ESFA STAFF**

General Manager: Bill Kostandas

Competitions Coordinator Senior Football,

Communications and Judiciary: Caroline Oakes-Ash
Junior Football Coordinator: Chelsea Brennan

Referees Coordinator: Richard Beazley
Technical Director Coaching: Jaime Gomez

Sydney FC and ESFA Fan Development Officer:

Alice Kreisler (until July 2020) Sarah Ferris (from July 2020)

Finance Officer: Dennis Cardakaris/Cici

### FOOTBALL MANAGEMENT COMMITTEES

Mens' League Chair: Adam Gwynne Womens' League Chair: Sarah Ferris Boys League Chair: Paul Bayutti Girls League Chair: Paul Bayutti

Miniroos Football Chair: Gerry Frittmann

**REFEREES** 

Branch Coach: Jack Bell

### Hall of Fame

Roy Belcher (administration)

Andrew Field (player/administration/coach)

John Reid (administration/coach)

Pam Chow (administration)

Mick Vasin (player/administration)

John Nesbit (administration)

Charlie Davidson (coach)

Jim Zammitt (administration)

Tony Pengue (administration)

Peter Grunfeld (administration)

Michael Lazaridis (administration)

George Lundy (coaching/administration)

Ron Hoenig (administration)

Simon Phillips (administration)

Con Pavlou (administration)

Frank Friedman (administration)

Louise Mazzaroli (women's football and refereeing)

### Life Members

Ernie Small\*

Bill Vrolyks OAM

Ted Simmons OAM

Paul Mavromatis

Wally Holzer

John Velthuys

Joe Zammit

Sean Fenton

D : II :

David Lewis

Alan Chow

Louise Mazzaroli\*

Andrew Field \*Deceased

### **Special Service Awards**

Wally Holzer

Mark Fragias

Michelle Bogatyrov

David Lewis

Roger Engel

lan Tischman

Ron Hoenig

George Lundy\*

\*D-----

\*Deceased

# PRESIDENT'S REPORT

# resilience

/rɪˈzɪlɪəns/

### noun

1. the capacity to recover quickly from difficulties; toughness.

Often, what defines an organisation is its ability to bounce back from the unexpected. The events of this season were certainly unexpected! Ranging from Covid-19 to illness to key staff, ESFA as an organisation had some disruptive events thrown our way; and I couldn't be prouder of the way that we reacted, pivoted and got the job done. As Charles Darwin noted, "it is not the strongest of the species that survives, nor the most intelligent that survives. It is the one that is most adaptable to change". This concept of adaptation is something that I will return to, but first, I would like to thank some key people.

To the Board of Directors - I thank you. We've had some robust and passionate discussions this year, but I have always felt the utmost confidence that any decision that we've made has been made with the best interests of football in the Eastern Suburbs at the forefront. I thank you for your wise counsel, your unwavering support, your commitment, and most of all, I thank you for always answering the phone and being so generous with your time when I've needed your guidance.

To Caroline, Chelsea, Jaime, and Richard. Wow. I salute you for your efforts in a difficult operating environment. Your efforts through the disruptions we have faced and

the uncertainty that came along with it were simply inspiring. Your good humour, work ethic and willingness to go an extra mile are often in the background and get somewhat overlooked. To Bill, what you have achieved this season whilst fighting your own significant battle is nothing short of extraordinary. Thank you for your considered (and sometimes not so considered) words, your patience with dealing with a newbie to the machinations of football administration, and lastly, for just being a good bloke and great friend.

To our Club volunteers, I cannot thank you or acknowledge your efforts this year enough. You are the heart and you are the soul of our game; and without you, this game does not exist. To the assorted Club Presidents, Secretaries, and Administrators that I have spoken to over the season, I appreciate your dedication to your membership. Every single interaction I have had with a Club this season has left me with no doubt that our Clubs are led by talented and passionate Administrators. Saying that, we as an Association must continue to ensure that we do not try and win games off the pitch. I was disappointed to observe that in a season where we should celebrate the fact that we even played football at all, Clubs were not able to put down their guns to cooperate for the greater good at times.



It would be remiss to not thank our Patrons for their continuing support of ESFA:

- Federal Member for Kingsford Smith: Matt Thistlethwaite
- Federal Member for Sydney: Tanya Plibersek
- Federal Member for Wentworth: Dave Sharma
- State Member for Coogee: Dr. Marjorie O'Neill
- · State Member for Maroubra: Michael Daley
- · Mayor of City of Randwick: Cr. Danny Said
- Mayor of Waverley Council: Cr. Paula Masselos
- Mayor of Woollahra Municipal Council: Cr. Susan Wynne

To our local Councils, thank you for your support in allowing us to push our season into mid-October and beyond in the case of our Men's and Women's Premier Leagues and O35 Championship, as well as working with us to facilitate an orderly return to community sport. I also applaud Randwick, Bayside and Waverley Council's for their waving of Ground Hire fees. A key feature of this season at the Board/Executive level was the relationship building that we saw across all our local Council partners and I hope we can continue to build on these relationships.

In looking back at the season, I believe we were able to lay the groundwork for operational/football excellence in seasons to come. Whilst some changes were incremental and others large, many were all built on the foundations of the recommendations that came out of the Club workshops last offseason and the direct feedback from Clubs. Whilst I don't intend to articulate all of our achievements here, there are two that I feel are worth highlighting.

The first is the creation of a Diversity and Inclusion Framework. The Framework will seek to outline how ESFA will continue to work to promote participation and engagement in Football across the diverse range of people that make up the Eastern Suburbs community. As part of our initial activities, ESFA formed a partnership with John Moriarty Football and was able to send Indigenous participants to Indigenous Football Week in Dubbo. The sending of participants to Indigenous Football Week was the culmination

ATATU

of an 8 week process where ESFA hosted 'Come and try' sessions at no cost for Indigenous children at the National Centre of Indigenous Excellence in Redfern. ESFA will run similar 'Come and try' sessions through the offseason to drive growth in our female participation numbers for 2021 and beyond.



In addressing the second highlight, I want to return to the concept of adaptation that I mentioned earlier. The disruption that COVID-19 presented forced us to review our operational processes with a pressing urgency, and unfortunately, we found we were lacking in some areas. Therefore, I'm pleased to say that we are moving to an automated competition management system in 2021. Whilst it might not seem significant, an automated competition system will lead to significant efficiencies within the ESFA office. I recognise that the movement to a new system may be met with some trepidation, but I'm convinced that the long-term positives of the move will be transformative.

In closing, there is much that enthuses me as we look forward. Whilst I am proud of our efforts this year, I recognise that there is much to do. As a Board and Executive, we are committed and focused on delivering the best footballing product possible in 2021 and beyond for participants and volunteers in the Association. However, any steps forward need to be collaborative and require us all to lean in and put the interests of the Association first. This year highlighted how important football is beyond just the obvious physical benefits. Football establishes a sense of community, it provides a space for us to clear our minds and develop our self-worth, and it provides an avenue to form deeper connections with our friends. For me, it's these concepts that must drive our Association as we move forward. Because when it's all said and done, even though we're opponents on the field - we are all connected through our love of the beautiful game off it.

**Nigel Singh** ESFA President

# **GENERAL MANAGER'S REPORT**

This year has been a tough year both professionally and personally. Rolling into my second year at ESFA I was looking forward to a fantastic season of football. To say it turned out to be an unusual and 'hairy' season could be a bit of understatement.

This year has been a tough year both professionally and personally. Rolling into my second year at ESFA I was looking forward to a fantastic season of football. To say it turned out to be an unusual and 'hairy' season could be a bit of understatement.

Football for 2020 nearly did not get off the ground. COVID-19 created a lot of stress for families, businesses. sporting organisations - everyone. There was a strong possibility of the season not getting off the ground. If this had occurred, I feared that we would have potentially lost some Clubs and a couple of Associations in NSW. That is how drastic it could have got.

Drastic times bring the good out in human nature. The cooperation and teamwork by Football NSW, the Associations, the Clubs and the three levels of Government was fantastic. Football NSW under the stewardship of CEO Stuart Hodge displayed great leadership during the pandemic shut down. I must give a big wrap to the ESFA President Nigel Singh here as well, playing a lead role in certain areas with Stuart in getting through this stressful time which eventuated into a season of football.

I mentioned Government support. Without it (at all three levels) it would've have been a very stressful season, both financially and emotionally for ESFA and its member Clubs. As an example, Waverley Council, the City of Randwick and Bayside Council waived ground hire fees for pretty much the whole season. In fact I found it extremely heartening to see all of our Councils working with ESFA in ensuring we get a season of Football. To those folk I greatly thank. The Federal Government provided subsidies and tax credits which were an enormous help. The State Government provided a lot of support as well in terms of planning, execution and funds.

It was a trying time for ESFA staff, but we all managed to get through it. Thankfully we were able to keep all ESFA staff on board and ultimately deliver a crammed, but eventful season. Well done to all the staff. To Jaime Gomez, Caroline Oakes-Ash, Chelsea Brennan and Richard Beazley, their patience and their desire to deliver a great service in trying times could not be faulted. To our bookkeepers, Kilkran, especially Cici, our accounts are reported accurately and delivered well within timeframe.

The Clubs, especially the leadership displayed by the Presidents has been fantastic. They truly appreciated



what ESFA was able to deliver their members and in turn the Presidents, their Committees, Coaches and all their Volunteers went way beyond the cause in delivering a great football experience in 2020. It was no doubt a pressing year for our Volunteers having to implement all the initiatives that needed to adhere to the NSW Public Health Order. On the whole most spectators adhered to these as well.

I have really enjoyed working with all of the Clubs and I must say many see the big picture, which is gratifying. The relationship I have with many Clubs, especially the Presidents and some Committee people is extremely important, but also rewarding.

This year our pathways programs continue to grow. Our partnership with Sydney FC continued to grow through the delivery of Holiday Clinics, Skills Academy and School visits. With Sydney FC we share a Fan Development Officer. Alice Kriesler did a great job in kick starting all the programs and then Sarah Ferris took over and has continued the great work. ESFA and Sydney FC see this initiative as an important part of the football pathway for our young aspiring players.

Our Boys and Girls SAP continued to progress really well. This is an important program for our pathway. This year was the first year that ESFA had a Boys Youth League pathway - a partnership with NPL Club UNSW

FC. Under Jaime Gomez's leadership, persistence and expertise, this program exceeded all expectations. I am disappointed to report that UNSW FC has chosen to end our partnership. However, our SAP Boys do have NPL Clubs in close proximity they can kick on their aspirations in football as do the Girls.

Jaime's main focuses of course will still be the pathway, Coach Education and continually contribute to provide advice on competitions and their structures. Next season should see an ESFA Club SAP kick off.

Caroline and Chelsea did a great job in delivering competitions in 2020. Basically they were able to cram a near full season in three months. The work that they do is truly appreciated by many. The people that have a dig are the ones that do not provide solutions - so best to nod your head and move on!



As ESFA Referee's Coordinator, Richard Beazley had his challenges this year, but was able to overcome these. With COVID-19 many of his strategies were not able to be implemented this season, but will look forward to these coming into fruition in 2021. Because of COVID-19 we lost a few of our referees and HSC trial time had an impact on referee numbers. The Referees are an integral part of ESFA and we are fortunate to have many high level accredited referees on board.

To our sponsors we thank you for your understanding and professionalism. Bank of Sydney (ESFA Corporate Sponsor) will be doing a lot of work with ESFA in 2021 and a lot of their initiatives will benefit Club members. To Deploy (ESFA Ball Sponsor), they have been terrific - their quality and pricing is very good. John and his team at Jazzright Production Services (ESFA Events Sponsor) once again provided ESFA with excellent service. Finally, to Ultra Football (SAP Apparel Sponsor), our partnership with them continues to blossom.

The Financial position of ESFA improved a lot. However, a lot of this is due to the Govt. COVID-19 relief initiatives such as Job Keeper, providing Tax Credits as well as

Grants greatly assisted us. Some Sponsors paying in advance as well, saving a lot on Ground Hire costs which helped us immensely. The Treasurer's report will provide more detail.

Due to COVID-19 our player registrations took a bit of a hit, but all sports and community organisations suffered the same. Next season I expect our player numbers to grow a little, but we will still be missing the ex-pat market. Once normality fully sets in, then I expect our player numbers to at least last season's numbers.

The Board under Nigel Singh's Presidency is extremely supportive of not only me, but also our Clubs. They made and continue to make, decisions that are in the best interest of Clubs and their Members. Every Board member brings a different skill set which is very important. Example: Nigel with Business Strategy and Governance, Andrew Field with Technical Development, John Harris with Legal and Compliance, Jaleh Shafie with Competitions and Clubs, Roy Belcher with Facilities and Policies, Glen Overton with Competitions and Regulations, and Adam Hartas with Finance and Football Structure. Clearly a good blend of genuine people.

Facilities are always on the agenda. For ESFA to grow it needs a Home of Football. The Board and I have this as a priority. For our Member Clubs to grow they need access to better facilities. Clubs such as Maroubra United (Coral Sea) and Pagewood Botany (Jellicoe) are thriving Clubs because one of the keys are their respective facilities. Together ESFA and its Clubs need to work in with Councils - and this has started.

I would like to thank Nigel and Roy for helping out in the ESFA Office due to my 'physical' absence. As some of you are aware I've been dished up with a health challenge which I am 100% positive of beating. To those who have touched base with me (many of whom on a regular basis) I sincerely thank you. To the staff, thank you for your support and professionalism. It is much appreciated. Finally, to the ESFA Board, thank you for your backing and kindness.

In conclusion, 2020 has been tough, but it has taught me especially that teamwork, camaraderie and basically the good nature of people working together, anything is possible. Bring on a more stable 2021.

**Bill Kostandas** General Manager



# FINANCIAL REPORT

FOR THE YEAR ENDED 30 SEPTEMBER 2020

# MEMBERS FINANCIAL DASHBOARD

as at 30 September 2020

# **Registered Grassroot Players** 8003

**Down 9.3%** 

# **COVID RELIEF FUNDS RECEIVED**

\$154,984

**Includes Job Keeper and Government Cash Boost payments** 

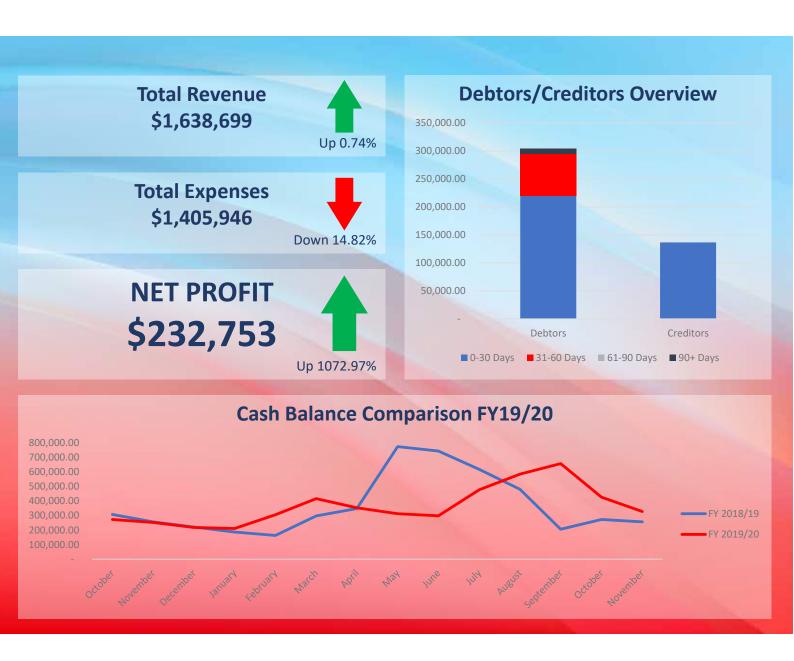
# **Program Breakdown**

	Registration Fees	Expenses
Grassroots	\$1,059,819	\$402,418
Youth League	\$90,114	\$69,277
SAP	\$168,864	\$112,941

**Note: Grassroot expenses include FNSW** affiliation fees only.

Youth league and SAP includes FNSW affiliation fees, referee fees, coaches wages and apparel.

# **MEMBERS FINANCIAL DASHBOARD CONTINUED**



# **EASTERN SUBURBS FOOTBALL ASSOCIATION INC.**

ABN 92 759 968 542

# Financial Report for the year ended 30 September 2020



# Eastern Suburbs Football Association Inc. Committees' Report

Your committee members submit the financial report of the Eastern Suburbs Football Association Inc. for the financial year ended 30 September 2020.

### Committee Members

The names of committee members throughout the year and at the date of the report are;

Director	Portfolio
Adam Hartas	Treasurer appointed on 18th May 2020
Nigel Singh	President appointed on 12th February 2020
Scott Sadler	Former President resigned on 12th February 2020
John Harris	Director appointed on 18th May 2020 Former Treasurer resigned on 18th May 2020 (previous role)
Jaleh Shafie	Senior Football Director
lan Robinson	MiniRoos Director resigned on 12th February 2020
Glen Overton	MiniRoos Director appointed on 12th February 2020
Andrew Field	Director of Technical Development and Coaching
Roy Belcher	Director

# **Principal Activities**

The principal continuing activities of the association in the course of the financial year were the fostering and control of the game of association football within the boundaries of the Eastern Suburbs as determined by Football NSW.

# **Operating Result**

The operating surplus for the year was: \$ 232,753

# Significant Changes

No significant change in the nature of these activities occurred during the year.

### After Balance Date Events

No matters or circumstances have arisen since the end of the financial year which significantly affected or may significantly affect the operations of the Association, the results of those operations, or the state of affairs of the Association in future financial years.

# Likely Developments and Results

There are no known likely developments, other than referred to in this report, that would have a material impact on the association or its operations.

# Eastern Suburbs Football Association Inc. Committees' Report

# COVID-19 Impact

The COVID-19 pandemic developed rapidly in 2020 and caused enormous strain on our finances during Q2 of our Financial Year. The currently known impacts of COVID-19 on ESFA are:

- A decline of 809 registered players in 2020 compared with 2019 meant a loss of \$118,028 in
- ESFA received \$154,984 in subsidies from State and Federal Governments.
- ESFA made a saving of \$61,051 in employment costs due to the standing down of staff.
- ESFA made a saving of \$88,563 in ground hire fees due to LGAs waiving ground hire costs. However, the Grand Final Ground Hire will be reflected in FY21 Financial Statements.

Whilst the savings from the above resulted in a strong operating profit for this period, there are many oneoff savings that may not be available to ESFA on a go-forward basis. The non-recurring nature of the savings coupled with the meaningful loss in our core revenue lead the ESFA Board of Directors to take a conservative approach to our financial position moving forward.

# Indemnifying Officers or Auditor

No indemnities have been given or insurance premiums paid, during or since the end of the financial year, for any person who is or has been an officer or auditor of the entity, other than as set out below.

During or since the financial year the Association has paid to Football NSW, premiums to insure all committee members against liabilities for costs incurred by them in defending any legal proceedings arising out of their conduct while acting in the capacity of committee member of the Association other than involving conduct involving a wilful breach of duty in relation to the Association.

Signed in accordance with a resolution of the Members of the Committee.

Nigel Singh President

Adam Hartas Treasurer

Signed at Sydney this 9th day of December 2020

# **Eastern Suburbs Football Association Inc.** Income and Expenditure Statement for the year ended 30 September 2020

Income           Administrative Income         14,485         10,931           Equipment Sales/Canteen Sales         9,064         5,760           Interest Received         858         1,436           Referee Income         124,683         155,837           Registration fees         1,334,625         1,452,653           Other Income COVID-19 Subsidies         2         154,984         -           Total Income         41,638,699         1,626,617           Expenditure         4         44,622         (54,661)           Administration Expenses         (3,681)         (9,468)           Advertising & Promotion         (385)         (2,878)           Affiliation Fees         (441,622)         (554,581)           Administration & Depreciation         (2,491)         (3,157)           Audit Fees         (15,849)         (8,054)           Amards & Prize Money         -         (9,091)           Clinics, Academies & Coaching Fees         (104,945)         (69,423)           Employment Expenses         (9,779)         (12,198)           General Expenses         (11,217)         (6,812)           Ground Hire, Maintenance & Grand Final Costs         (88,790)         (177,353)		Note	Sept 2020 \$	Sept 2019 \$
Equipment Sales/Canteen Sales         9,064         5,760           Interest Received         858         1,436           Referee Income         124,683         155,837           Registration fees         1,334,625         1,452,653           Other Income COVID-19 Subsidies         2         154,984            Total Income         3,681         (9,468)           Administration Expenses         (3,681)         (9,468)           Advertising & Promotion         (385)         (2,878)           Affiliation Fees         (441,622)         (554,581)           Amortisation & Depreciation         (2,491)         (3,157)           Audit Fees         (15,849)         (8,054)           Awards & Prize Money         (15,849)         (8,054)           Clinics, Academies & Coaching Fees         (104,945)         (69,423)           Employment Expenses         (104,945)         (69,423)           Employment Expenses         (11,217)         (6,812)           General Expenses         (11,217)         (6,812)           Ground Hire, Maintenance & Grand Final Costs         (88,790)         (177,353)           Insurances         (2,382)         (1,285)           Legal fees         (1,320)         (	Income		•	•
Equipment Sales/Canteen Sales         9,064         5,760           Interest Received         858         1,436           Referee Income         124,683         155,837           Registration fees         1,334,625         1,452,6637           Other Income COVID-19 Subsidies         2         154,984         -           Total Income         -         1,638,699         1,626,617           Expenditure         Administration Expenses         (3,681)         (9,468)           Advertising & Promotion         (385)         (2,878)           Affiliation Fees         (441,622)         (554,581)           Amortisation & Depreciation         (2,491)         (3,157)           Audit Fees         (15,849)         (8,054)           Awards & Prize Money         -         (9,091)           Clinics, Academies & Coaching Fees         (104,945)         (69,423)           Employment Expenses         (388,198)         (449,249)           Functions & Meetings Costs         (9,779)         (12,198)           General Expenses         (11,217)         (6,812)           Ground Hire, Maintenance & Grand Final Costs         (88,790)         (177,353)           Insurances         (2,382)         (1,285)	Administrative Income		14.485	10.931
Interest Received   858   1,436   Referee Income   124,683   155,837   Registration fees   1,334,625   1,452,653   Cher Income COVID-19 Subsidies   2   154,984	Equipment Sales/Canteen Sales		•	•
Referee Income         124,683         155,837           Registration fees         1,334,625         1,452,653           Other Income COVID-19 Subsidies         2         154,984	Interest Received		•	•
Registration fees         1,334,625         1,452,653           Other Income COVID-19 Subsidies         2         154,984         -           Total Income         1,638,699         1,626,617           Expenditure         Administration Expenses         (3,681)         (9,468)           Advertising & Promotion         (385)         (2,878)           Affiliation Fees         (441,622)         (554,581)           Amortisation & Depreciation         (2,491)         (3,157)           Audit Fees         (15,849)         (8,054)           Awards & Prize Money         -         (9,091)           Clinics, Academies & Coaching Fees         (104,945)         (69,423)           Employment Expenses         (388,198)         (449,249)           Functions & Meetings Costs         (9,779)         (12,198)           General Expenses         (11,217)         (6,812)           Ground Hire, Maintenance & Grand Final Costs         (88,790)         (177,353)           Insurances         (2,382)         (1,285)           Legal fees         (1,320)         (1,808)           Player Equipment         (104,793)         (67,699)           Postage, Printing & Stationery         (14,881)         (9,835)           Referee Ex	Referee Income			•
Other Income COVID-19 Subsidies         2         154,984         -           Total Income         1,638,699         1,626,617           Expenditure         Common Part of the Control of Con	Registration fees		•	•
Total Income         1,638,699         1,626,617           Expenditure         Administration Expenses         (3,681)         (9,468)           Advertising & Promotion         (385)         (2,878)           Affiliation Fees         (441,622)         (554,581)           Amortisation & Depreciation         (2,491)         (3,157)           Audit Fees         (15,849)         (8,054)           Awards & Prize Money         -         (9,091)           Clinics, Academies & Coaching Fees         (104,945)         (69,423)           Employment Expenses         (388,198)         (449,249)           Functions & Meetings Costs         (9,779)         (12,198)           General Expenses         (11,217)         (6,812)           Ground Hire, Maintenance & Grand Final Costs         (88,790)         (177,353)           Insurances         (2,382)         (1,285)           Legal fees         (104,793)         (67,699)           Postage, Printing & Stationery         (14,879)         (67,699)           Postage, Printing & Stationery         (14,81)         (9,835)           Referee Expenses         (143,059)         (179,622)           Rental Expense         (2,202)         (2,202)           Edephone, Communications &	Other Income COVID-19 Subsidies	2	• •	-
Administration Expenses         (3,681)         (9,468)           Advertising & Promotion         (385)         (2,878)           Affiliation Fees         (441,622)         (554,581)           Amortisation & Depreciation         (2,491)         (3,157)           Audit Fees         (15,849)         (8,054)           Awards & Prize Money         -         (9,091)           Clinics, Academies & Coaching Fees         (104,945)         (69,423)           Employment Expenses         (388,198)         (449,249)           Functions & Meetings Costs         (9,779)         (12,198)           General Expenses         (11,217)         (6,812)           Ground Hire, Maintenance & Grand Final Costs         (88,790)         (177,353)           Insurances         (2,382)         (1,285)           Legal fees         (1,320)         (1,808)           Player Equipment         (104,793)         (67,699)           Postage, Printing & Stationery         (14,881)         (9,835)           Referee Expenses         (143,059)         (179,622)           Rental Expense         (45,768)         (47,063)           Storage         (2,202)         (2,202)           Telephone, Communications & Licence Fees         (24,584)	Total Income			1,626,617
Advertising & Promotion       (385)       (2,878)         Affiliation Fees       (441,622)       (554,581)         Amortisation & Depreciation       (2,491)       (3,157)         Audit Fees       (15,849)       (8,054)         Awards & Prize Money       -       (9,091)         Clinics, Academies & Coaching Fees       (104,945)       (69,423)         Employment Expenses       (388,198)       (449,249)         Functions & Meetings Costs       (9,779)       (12,198)         General Expenses       (11,217)       (6,812)         Ground Hire, Maintenance & Grand Final Costs       (88,790)       (177,353)         Insurances       (2,382)       (1,285)         Legal fees       (1,320)       (1,808)         Player Equipment       (104,793)       (67,699)         Postage, Printing & Stationery       (14,881)       (9,835)         Referee Expenses       (143,059)       (179,622)         Rental Expense       (45,768)       (47,063)         Storage       (2,202)       (2,202)         Telephone, Communications & Licence Fees       (24,584)       (36,852)         Bad Debt Expense       -       (1,909)         Total Expenditure       (1,405,946)       (1,650,	Expenditure			
Advertising & Promotion       (385)       (2,878)         Affiliation Fees       (441,622)       (554,581)         Amortisation & Depreciation       (2,491)       (3,157)         Audit Fees       (15,849)       (8,054)         Awards & Prize Money       -       (9,091)         Clinics, Academies & Coaching Fees       (104,945)       (69,423)         Employment Expenses       (388,198)       (449,249)         Functions & Meetings Costs       (9,779)       (12,198)         General Expenses       (11,217)       (6,812)         Ground Hire, Maintenance & Grand Final Costs       (88,790)       (177,353)         Insurances       (2,382)       (1,285)         Legal fees       (1,320)       (1,808)         Player Equipment       (104,793)       (67,699)         Postage, Printing & Stationery       (14,881)       (9,835)         Referee Expenses       (143,059)       (179,622)         Rental Expense       (45,768)       (47,063)         Storage       (2,202)       (2,202)         Telephone, Communications & Licence Fees       (24,584)       (36,852)         Bad Debt Expense       -       (1,909)         Total Expenditure       (1,405,946)       (1,650,	•		(3,681)	(9.468)
Affiliation Fees       (441,622)       (554,581)         Amortisation & Depreciation       (2,491)       (3,157)         Audit Fees       (15,849)       (8,054)         Awards & Prize Money       -       (9091)         Clinics, Academies & Coaching Fees       (104,945)       (69,423)         Employment Expenses       (388,198)       (449,249)         Functions & Meetings Costs       (9,779)       (12,198)         General Expenses       (11,217)       (6,812)         Ground Hire, Maintenance & Grand Final Costs       (88,790)       (177,353)         Insurances       (2,382)       (1,285)         Legal fees       (1,320)       (1,808)         Player Equipment       (104,793)       (67,699)         Postage, Printing & Stationery       (14,881)       (9,835)         Referee Expenses       (143,059)       (179,622)         Rental Expense       (45,768)       (47,063)         Storage       (2,202)       (2,202)         Telephone, Communications & Licence Fees       (24,554)       (36,852)         Bad Debt Expense       -       (1,405,946)       (1,650,539)         Surplus/(Deficit) before abnormal items       232,753       (23,922)         Surplus/(Deficit)			• • •	
Amortisation & Depreciation         (2,491)         (3,157)           Audit Fees         (15,849)         (8,054)           Awards & Prize Money         - (9,091)           Clinics, Academies & Coaching Fees         (104,945)         (69,423)           Employment Expenses         (388,198)         (449,249)           Functions & Meetings Costs         (9,779)         (12,198)           General Expenses         (11,217)         (6,812)           Ground Hire, Maintenance & Grand Final Costs         (88,790)         (177,353)           Insurances         (2,382)         (1,285)           Legal fees         (1,320)         (1,808)           Player Equipment         (104,793)         (67,699)           Postage, Printing & Stationery         (14,881)         (9,835)           Referee Expenses         (143,059)         (179,622)           Rental Expense         (45,768)         (47,063)           Storage         (2,202)         (2,202)           Telephone, Communications & Licence Fees         (24,584)         (36,852)           Bad Debt Expense         -         (1,909)           Total Expenditure         (1,405,946)         (1,650,539)           Surplus/(Deficit) before abnormal items         232,753 <td< td=""><td><u> </u></td><td></td><td>` '</td><td></td></td<>	<u> </u>		` '	
Audit Fees       (15,849)       (8,054)         Awards & Prize Money       - (9,091)         Clinics, Academies & Coaching Fees       (104,945)       (69,423)         Employment Expenses       (388,198)       (449,249)         Functions & Meetings Costs       (9,779)       (12,198)         General Expenses       (11,217)       (6,812)         Ground Hire, Maintenance & Grand Final Costs       (88,790)       (177,353)         Insurances       (2,382)       (1,285)         Legal fees       (1,320)       (1,808)         Player Equipment       (104,793)       (67,699)         Postage, Printing & Stationery       (14,881)       (9,835)         Referee Expenses       (143,059)       (179,622)         Rental Expense       (45,768)       (47,063)         Storage       (2,202)       (2,202)         Telephone, Communications & Licence Fees       (24,584)       (36,852)         Bad Debt Expense       - (1,909)         Total Expenditure       (1,405,946)       (1,650,539)         Surplus/(Deficit) before abnormal items       232,753       (23,922)         Income tax expense       1a       -       -         Surplus/(Deficit) after income tax       232,753       (23	Amortisation & Depreciation		• • •	
Awards & Prize Money       -       (9,091)         Clinics, Academies & Coaching Fees       (104,945)       (69,423)         Employment Expenses       (388,198)       (449,249)         Functions & Meetings Costs       (9,779)       (12,198)         General Expenses       (11,217)       (6,812)         Ground Hire, Maintenance & Grand Final Costs       (88,790)       (177,353)         Insurances       (2,382)       (1,285)         Legal fees       (1,320)       (1,808)         Player Equipment       (104,793)       (67,699)         Postage, Printing & Stationery       (14,881)       (9,835)         Referee Expenses       (143,059)       (179,622)         Rental Expense       (45,768)       (47,063)         Storage       (2,202)       (2,202)         Telephone, Communications & Licence Fees       (24,584)       (36,852)         Bad Debt Expense       -       (1,909)         Total Expenditure       (1,405,946)       (1,650,539)         Surplus/(Deficit) before abnormal items       232,753       (23,922)         Income tax expense       1a       -       -         Surplus/(Deficit) after income tax       232,753       (23,922)         Accumulated Surplus br	Audit Fees		• • •	
Clinics, Academies & Coaching Fees       (104,945)       (69,423)         Employment Expenses       (388,198)       (449,249)         Functions & Meetings Costs       (9,779)       (12,198)         General Expenses       (11,217)       (6,812)         Ground Hire, Maintenance & Grand Final Costs       (88,790)       (177,353)         Insurances       (2,382)       (1,285)         Legal fees       (1,320)       (1,808)         Player Equipment       (104,793)       (67,699)         Postage, Printing & Stationery       (14,881)       (9,835)         Referee Expenses       (143,059)       (179,622)         Rental Expense       (45,768)       (47,063)         Storage       (2,202)       (2,202)         Telephone, Communications & Licence Fees       (24,584)       (36,852)         Bad Debt Expense       -       (1,909)         Total Expenditure       (1,405,946)       (1,650,539)         Surplus/(Deficit) before abnormal items       232,753       (23,922)         Income tax expense       1a       -       -         Surplus/(Deficit) after income tax       232,753       (23,922)         Accumulated Surplus brought forward       261,457       285,379	Awards & Prize Money		-	• • •
Employment Expenses       (388,198)       (449,249)         Functions & Meetings Costs       (9,779)       (12,198)         General Expenses       (11,217)       (6,812)         Ground Hire, Maintenance & Grand Final Costs       (88,790)       (177,353)         Insurances       (2,382)       (1,285)         Legal fees       (1,320)       (1,808)         Player Equipment       (104,793)       (67,699)         Postage, Printing & Stationery       (14,881)       (9,835)         Referee Expenses       (143,059)       (179,622)         Rental Expense       (45,768)       (47,063)         Storage       (2,202)       (2,202)         Telephone, Communications & Licence Fees       (24,584)       (36,852)         Bad Debt Expense       -       (1,909)         Total Expenditure       (1,405,946)       (1,650,539)         Surplus/(Deficit) before abnormal items       232,753       (23,922)         Surplus/(Deficit) before income tax expense       1a       -       -         Surplus/(Deficit) after income tax       232,753       (23,922)         Accumulated Surplus brought forward       261,457       285,379	Clinics, Academies & Coaching Fees		(104,945)	• • •
Functions & Meetings Costs       (9,779)       (12,198)         General Expenses       (11,217)       (6,812)         Ground Hire, Maintenance & Grand Final Costs       (88,790)       (177,353)         Insurances       (2,382)       (1,285)         Legal fees       (1,320)       (1,808)         Player Equipment       (104,793)       (67,699)         Postage, Printing & Stationery       (14,881)       (9,835)         Referee Expenses       (143,059)       (179,622)         Rental Expense       (45,768)       (47,063)         Storage       (2,202)       (2,202)         Telephone, Communications & Licence Fees       (24,584)       (36,852)         Bad Debt Expense       -       (1,909)         Total Expenditure       (1,405,946)       (1,650,539)         Surplus/(Deficit) before abnormal items       232,753       (23,922)         Surplus/(Deficit) after income tax expense       1a       -       -         Surplus/(Deficit) after income tax       232,753       (23,922)         Accumulated Surplus brought forward       261,457       285,379	Employment Expenses			
General Expenses         (11,217)         (6,812)           Ground Hire, Maintenance & Grand Final Costs         (88,790)         (177,353)           Insurances         (2,382)         (1,285)           Legal fees         (1,320)         (1,808)           Player Equipment         (104,793)         (67,699)           Postage, Printing & Stationery         (14,881)         (9,835)           Referee Expenses         (143,059)         (179,622)           Rental Expense         (45,768)         (47,063)           Storage         (2,202)         (2,202)           Telephone, Communications & Licence Fees         (24,584)         (36,852)           Bad Debt Expense         -         (1,909)           Total Expenditure         (1,405,946)         (1,650,539)           Surplus/(Deficit) before abnormal items         232,753         (23,922)           Surplus/(Deficit) before income tax expense         1a         -           Surplus/(Deficit) after income tax         232,753         (23,922)           Accumulated Surplus brought forward         261,457         285,379	Functions & Meetings Costs			
Ground Hire, Maintenance & Grand Final Costs       (88,790)       (177,353)         Insurances       (2,382)       (1,285)         Legal fees       (1,320)       (1,808)         Player Equipment       (104,793)       (67,699)         Postage, Printing & Stationery       (14,881)       (9,835)         Referee Expenses       (143,059)       (179,622)         Rental Expense       (45,768)       (47,063)         Storage       (2,202)       (2,202)         Telephone, Communications & Licence Fees       (24,584)       (36,852)         Bad Debt Expense       -       (1,909)         Total Expenditure       (1,405,946)       (1,650,539)         Surplus/(Deficit) before abnormal items       232,753       (23,922)         Surplus/(Deficit) after income tax expense       1a       -       -         Surplus/(Deficit) after income tax       232,753       (23,922)         Accumulated Surplus brought forward       261,457       285,379	General Expenses		• • •	
Insurances         (2,382)         (1,285)           Legal fees         (1,320)         (1,808)           Player Equipment         (104,793)         (67,699)           Postage, Printing & Stationery         (14,881)         (9,835)           Referee Expenses         (143,059)         (179,622)           Rental Expense         (45,768)         (47,063)           Storage         (2,202)         (2,202)           Telephone, Communications & Licence Fees         (24,584)         (36,852)           Bad Debt Expense         -         (1,909)           Total Expenditure         (1,405,946)         (1,650,539)           Surplus/(Deficit) before abnormal items         232,753         (23,922)           Surplus/(Deficit) after income tax expense         1a         -         -           Surplus/(Deficit) after income tax         232,753         (23,922)           Accumulated Surplus brought forward         261,457         285,379	Ground Hire, Maintenance & Grand Final Costs			
Legal fees       (1,320)       (1,808)         Player Equipment       (104,793)       (67,699)         Postage, Printing & Stationery       (14,881)       (9,835)         Referee Expenses       (143,059)       (179,622)         Rental Expense       (45,768)       (47,063)         Storage       (2,202)       (2,202)         Telephone, Communications & Licence Fees       (24,584)       (36,852)         Bad Debt Expense       -       (1,909)         Total Expenditure       (1,405,946)       (1,650,539)         Surplus/(Deficit) before abnormal items       232,753       (23,922)         Surplus/(Deficit) before income tax expense       1a       -       -         Income tax expense       1a       -       -         Surplus/(Deficit) after income tax       232,753       (23,922)         Accumulated Surplus brought forward       261,457       285,379	Insurances			•
Player Equipment       (104,793)       (67,699)         Postage, Printing & Stationery       (14,881)       (9,835)         Referee Expenses       (143,059)       (179,622)         Rental Expense       (45,768)       (47,063)         Storage       (2,202)       (2,202)         Telephone, Communications & Licence Fees       (24,584)       (36,852)         Bad Debt Expense       -       (1,909)         Total Expenditure       (1,405,946)       (1,650,539)         Surplus/(Deficit) before abnormal items       232,753       (23,922)         Surplus/(Deficit) before income tax expense       1a       -       -         Surplus/(Deficit) after income tax       232,753       (23,922)         Accumulated Surplus brought forward       261,457       285,379	Legal fees		• • •	• • •
Referee Expenses       (143,059)       (179,622)         Rental Expense       (45,768)       (47,063)         Storage       (2,202)       (2,202)         Telephone, Communications & Licence Fees       (24,584)       (36,852)         Bad Debt Expense       -       (1,909)         Total Expenditure       (1,405,946)       (1,650,539)         Surplus/(Deficit) before abnormal items       232,753       (23,922)         Surplus/(Deficit) before income tax expense       1a       -       -         Surplus/(Deficit) after income tax       232,753       (23,922)         Accumulated Surplus brought forward       261,457       285,379	Player Equipment		• • •	
Rental Expense         (45,768)         (47,063)           Storage         (2,202)         (2,202)           Telephone, Communications & Licence Fees         (24,584)         (36,852)           Bad Debt Expense         -         (1,909)           Total Expenditure         (1,405,946)         (1,650,539)           Surplus/(Deficit) before abnormal items         232,753         (23,922)           Surplus/(Deficit) before income tax expense         1a         -         -           Surplus/(Deficit) after income tax         232,753         (23,922)           Accumulated Surplus brought forward         261,457         285,379	Postage, Printing & Stationery		(14,881)	(9,835)
Storage         (2,202)         (2,202)           Telephone, Communications & Licence Fees         (24,584)         (36,852)           Bad Debt Expense         -         (1,909)           Total Expenditure         (1,405,946)         (1,650,539)           Surplus/(Deficit) before abnormal items         232,753         (23,922)           Surplus/(Deficit) before income tax expense         1a         -         -           Surplus/(Deficit) after income tax         232,753         (23,922)           Accumulated Surplus brought forward         261,457         285,379	Referee Expenses		(143,059)	(179,622)
Telephone, Communications & Licence Fees         (24,584)         (36,852)           Bad Debt Expense         -         (1,909)           Total Expenditure         (1,405,946)         (1,650,539)           Surplus/(Deficit) before abnormal items         232,753         (23,922)           Surplus/(Deficit) before income tax expense         232,753         (23,922)           Income tax expense         1a         -         -           Surplus/(Deficit) after income tax         232,753         (23,922)           Accumulated Surplus brought forward         261,457         285,379	Rental Expense		(45,768)	(47,063)
Bad Debt Expense         -         (1,909)           Total Expenditure         (1,405,946)         (1,650,539)           Surplus/(Deficit) before abnormal items         232,753         (23,922)           Surplus/(Deficit) before income tax expense Income tax expense         1a         -           Surplus/(Deficit) after income tax         232,753         (23,922)           Accumulated Surplus brought forward         261,457         285,379	Storage		(2,202)	(2,202)
Total Expenditure         (1,405,946)         (1,650,539)           Surplus/(Deficit) before abnormal items         232,753         (23,922)           Surplus/(Deficit) before income tax expense Income tax expense         1a         -           Surplus/(Deficit) after income tax         232,753         (23,922)           Accumulated Surplus brought forward         261,457         285,379	Telephone, Communications & Licence Fees		(24,584)	(36,852)
Surplus/(Deficit) before abnormal items         232,753         (23,922)           Surplus/(Deficit) before income tax expense         232,753         (23,922)           Income tax expense         1a         -         -           Surplus/(Deficit) after income tax         232,753         (23,922)           Accumulated Surplus brought forward         261,457         285,379	Bad Debt Expense			(1,909)
Surplus/(Deficit) before income tax expense lncome tax l	Total Expenditure		(1,405,946)	(1,650,539)
Income tax expense 1a - Surplus/(Deficit) after income tax 232,753 (23,922)  Accumulated Surplus brought forward 261,457 285,379	Surplus/(Deficit) before abnormal items		232,753	(23,922)
Income tax expense 1a	Surplus/(Deficit) before income tax expense		232,753	(23,922)
Accumulated Surplus brought forward 261,457 285,379		1a		
	Surplus/(Deficit) after income tax		232,753	(23,922)
Accumulated Surplus carried forward 494,210 261,457	•		261,457	285,379
	Accumulated Surplus carried forward		494,210	261,457

# Eastern Suburbs Football Association Inc. Assets and Liabilities Statement as at 30 September 2020

	Note	Sept 2020 \$	Sept 2019 \$
Current Assets		Ψ	Ψ
Cash and Cash Equivalents	3	616,732	203,767
Trade and Other Receivables	4	303,934	136,606
Inventories	5	16,862	6,611
<b>Total Current Assets</b>	- -	937,528	346,984
Non-current Assets		4	
Property, Plant & Equipment	6	16,392	11,603
Total Non-current Assets	-	16,392	11,603
Total Assets	=	953,920	358,587
Current Liabilities			
Trade and Other Payables	7	406,408	39,288
Provisions	8	24,170	45,082
<b>Total Current Liabilities</b>	-	430,578	84,370
Non Current Liabilities			
Provisions	9	29,132	12,760
<b>Total Non-current Liabilities</b>	- -	29,132	12,760
Total Liabilities	=	459,710	97,130
Net Assets	=	494,210	261,457
Members' Funds			
Accumulated Surplus		494,210	261,457
Total Members' Funds	- -	494,210	261,457

# Eastern Suburbs Football Association Inc. Statement of Cash Flows for the year ended 30 September 2020

	Note	Sept 2020 \$	Sept 2019 \$
Cash Flow from Operating Activities Receipts from customers Payments to suppliers and employees Interest received		1,486,885 (1,067,498) 858	1,575,452 (1,695,839) 1,436
Net cash provided by/(used in) operating activities	10(b)	420,245	(118,951)
Cash Flow from Investing Activities Payments for property, plant & equipment		(7,280)	(233)
Net cash (used in) investing activities		(7,280)	(233)
Cash Flows from Financing Activities Club bonds received		-	-
Net cash provided by/(used in) financing activities			
Net increase/(decrease) in cash held		412,965	(119,184)
Cash at beginning of year		203,767	322,951
Cash at end of year	10(a)	616,732	203,767

#### Note 1: **Statement of Accounting Policies**

This financial report is a special purpose financial report prepared in order to satisfy the financial reporting requirements of the Associations Incorporation Act New South Wales. The committee has determined that the association is not a reporting entity.

The financial report has been prepared on an accruals basis and is based on historic costs and does not take into account changing money values or, except where specifically stated, current valuations of non-current assets.

The following significant accounting policies, which are consistent with the previous period unless otherwise stated, have been adopted in the preparation of this financial report.

#### a) **Income Tax**

No provision for income tax has been raised as the entity is exempt from income tax under Section 50-45 of the Income Tax Assessment Act 1997.

#### b) **Inventories**

Inventories are measured at the lower of cost and net realisable value.

#### c) Property, Plant and Equipment (PPE)

Leasehold improvements and office equipment are carried at cost less, where applicable, any accumulated depreciation.

The depreciable amount of all PPE is depreciated over the useful lives of the assets to the association commencing from the time the asset is held ready for use.

Leasehold improvements are amortised over the shorter of either the unexpired period of the lease or the estimated useful lives of the improvements.

#### d) Impairment of Assets

At each reporting date, the entity reviews the carrying values of its tangible and intangible assets to determine whether there is any indication that those assets have been impaired. If such an indication exists, the recoverable amount of the asset, being the higher of the asset's fair value less costs to sell and value in use, is compared to the asset's carrying value. Any excess of the asset's carrying value over its recoverable amount is expensed to the income statement.

#### e) **Employee Benefits**

Provision is made for the association's liability for employee benefits arising from services rendered by employees to balance date. Employee benefits have been measured at the amounts expected to be paid when the liability is settled.

# Note 1: Statement of Accounting Policies (continued)

#### f) **Provisions**

Provisions are recognised when the association has a legal or constructive obligation, as a result of past events, for which it is probable that an outflow of economic benefits will result and that outflow can be reliably measured. Provisions are measured at the best estimate of the amounts required to settle the obligation at the end of the reporting period.

#### g) **Cash and Cash Equivalents**

Cash and cash equivalents include cash on hand, deposits held at-call with banks, other short-term highly liquid investments with original maturities of three months or less.

#### h) **Revenue and Other Income**

Revenue is measured at the fair value of the consideration received or receivable after taking into account any trade discounts and volume rebates allowed. For this purpose, deferred consideration is not discounted to present values when recognising revenue.

Interest revenue is recognised using the effective interest rate method, which for floating rate financial assets is the rate inherent in the instrument. Dividend revenue is recognised when the right to receive a dividend has been established.

Grant and donation income is recognised when the entity obtains control over the funds, which is generally at the time of receipt.

All revenue is stated net of the amount of goods and services tax (GST).

#### i) Goods and Services Tax

Revenues, expenses and assets are recognised net of the amount of GST, except where the amount of GST incurred is not recoverable from the Australian Taxation Office (ATO). Receivables and payables are stated inclusive of the amount of GST receivable or payable. The net amount of GST recoverable from, or payable to, the ATO is included with other receivables or payables in the statement of financial position.

Cash flows are presented in the cash flow statement on a gross basis, except for the GST component of investing and financing activities, which are disclosed as operating cash flows.

#### j) **Comparative Figures**

When required by Accounting Standards, comparative figures have been adjusted to conform to changes in presentation for the current financial year.

#### New accounting standards issued but not adopted k)

AASB 16: Leases (applicable to annual reporting periods commencing on or after 1 January 2019).

The main change introduced by the new standard is as follows:

- recognition of a right-of-use asset and liability for all leases (excluding short-term leases with less than 12 months of tenure and leases relating to low-value assets). Since the currrent lease is on a month to month basis, the directors have assessed that it is not applicable in these circumstances.

		Sept	Sept
		2020	2019
		\$	\$
Note 2:	Other Income	·	•
	Jobekeeper	97,500	_
	Cash Flow Boost	57,484	_
		154,984	-
Note 3:	Cash & Cash Equivalents		
	Current		
	Cash on Hand	(267)	(257)
	Cash at Bank - Bond for Credit Card	· , , , -	2,046
	Club Bonds Paid Account	17,346	17,340
	Electronic Clearing Account	(39,720)	(4,311)
	Cheque Account Botany	48,501	7,376
	Business Online Saver	581,008	176,754
	Cash at Bank - Debit Mastercard	9,864	4,819
		616,732	203,767
Note 4:	Trade and Other Receivables		
	Current		
	Trade Receivables	273,540	83,822
	Sundry Debtors	8,208	8,208
	GST Receivables	-	21,074
	Deposits Paid	<u>-</u>	23,502
	COVID-19 Related Receivables	22,186	<u> </u>
N. 4. 5		<u>303,934</u>	136,606
Note 5:	Inventories		
	Current		
	Goods Held for Re-Sale	16,862	6,611
		<u> 16,862</u>	6,611

Note 6:	Property, Plant and Equipment	Sept	Sept
		2020	2019
	Non-current Assets	\$	\$
	Office Equipment	81,966	74,687
	Accumulated Depreciation	(72,365)	(71,286)
		9,601	3,401
	Office Furniture	4,205	4,205
	Accumulated Depreciation	(2,087)	(1,852)
		2,118	2,353
	Memorabilia	5,604	5,604
	Accumulated Depreciation	(3,046)	(2,911)
		2,558	2,693
	Sporting Equipment	11,932	11,932
	Accumulated Depreciation	(9,817)	(8,776)
		2,115	3,156
No.40 7.	To do and Other December	16,392	11,603
Note 7:	Trade and Other Payables		
	Current Trade Creditors	252.000	45.045
	Trade Creditors	353,066	15,217
	Sundry Creditors and Accrued Expenses Employee Accruals	8,023	148
	GST Payable	13,713	23,923
	Deferred Revenues	31,606 -	-
		406,408	39,288
Note 8:	Provisions		
	Current		
	Provision for Annual Leave	24,170	30,287
	Provision for Long Service Leave		14,795
Note 9:	Provisions	24,170	45,082
	Non Comment		
	Non Current Provision for Member Bonds	6,000	6,000
	Provision for Education Refs	6,760	6,760
	Provision for Long Service Leave	16,372	-
N. 4 . 40	Out the defende	29,132	12,760
Note 10:	Cash Flow Information		
	a) Reconciliation of Cash		
	Cash at the end of the financial year as shown in the cash flows is reconciled to the related items in the bar follows:		
	Cash on Hand	(267)	(257)
	Cash at Bank - Bond for Credit Card	0	2,046
	Club Bonds Paid Account	17,346	17,340
	Electronic Clearing Account	(39,720)	(4,311)
	Cheque Account Botany	48,501	7,376
	Cheque / toocant Botany	TO,001	
	Business Online Saver		
	· · · · · · · · · · · · · · · · · · ·	581,008 9,864	176,754
	Business Online Saver	581,008	

		Sept 2020	Sept 2019
		\$	\$
Note 10:	Cash Flow Information (continued)		
	b) Reconciliation of Cash Flow from Operations Operating Surplus/(Deficit) after Income Tax		
	Operating Surplus after Income Tax	232,753	(23,922)
	Non-cash flows in operating surplus		
	Depreciation	2,491	3,157
	Provision for annual leave	(6,117)	(1,425)
	Provision for long service leave	1,577	14,795
	Changes in assets & liabilities		
	(Increase) in receivables	(167,328)	(49,729)
	(Increase)/Decrease in inventories	(10,251)	7,517
	Increase/(Decrease) in sundry creditors and accrued expenses	367,120	(69,344)
	Cash Flow from/(used in) Operating Activities	420,245	(118,951)
Note 11:	Capital & Leasing Commitments		
	Operating Lease Commitments		
	Non-cancellable operating leases contracted for		
	Being rent of office		
	Payable - minimum lease payments		
	<ul> <li>payable within 12 months</li> </ul>	-	28,983
	<ul> <li>payable within 1 - 2 years</li> </ul>		
		-	28,983

The current property lease is on a month to month basis

# Note 12: Deed of Trust

A Deed of Trust was entered into on 21 March 2013 between Alan Chow (Settlor) and Eastern Suburbs Football Association Incorporated (Trustee). The Trust Fund shall be known as the Eastern Suburbs Football Association Ground Development Fund.

The Purpose of the Trust Fund is to increase the amount of, and improve the quality of, facilities available for the playing of Football in the Eastern Suburbs.

# Eastern Suburbs Football Association Inc. Statement by Members of the Committee

The committee has determined that the association is not a reporting entity and that this special purpose financial report should be prepared in accordance with the accounting policies outlined in Note 1 to the financial statements.

In the opinion of the committee the financial report:-

- 1. Presents a true and fair view of the financial position of Eastern Suburbs Football Association Inc. as at 30 September 2020 and its performance for the year ended on that date.
- At the date of this statement, there are reasonable grounds to believe that Eastern Suburbs 2. Football Association Inc. will be able to pay its debts as and when they fall due.

This statement is made in accordance with a resolution of the Committee and is signed for and on behalf of the Executive Committee by;

Nigel Singh President

Adam Hartas Treasurer

Signed at Sydney this 9th day of December 2020



# INDEPENDENT AUDITOR'S REPORT TO THE MEMBERS OF EASTERN SUBURBS FOOTBALL ASSOCIATION INC

We have audited the accompanying financial report, being a special purpose financial report, of Eastern Suburbs Football Association Inc, which comprises the committee's report, the assets and liabilities statement as at 30 September 2020, the income and expenditure statement and the cash flow statement for the year then ended, notes comprising a summary of significant accounting policies and other explanatory information, and the statement by members of the committee.

### Committee's Responsibility for the Financial Report

The committee of Eastern Suburbs Football Association Inc is responsible for the financial report, and has determined that the basis of preparation described in Note 1 is appropriate to meet the requirements of the Associations Incorporation Act 2009 (NSW) and the needs of the members. The committee's responsibility also includes such internal control as the committee determines is necessary to enable the preparation of a financial report that is free from material misstatement, whether due to fraud or error.

### Auditor's Responsibility

Our responsibility is to express an opinion on the financial report based on our audit. We have conducted our audit in accordance with Australian Auditing Standards. Those standards require that we comply with relevant ethical requirements relating to audit engagements and plan and perform the audit to obtain reasonable assurance whether the financial report is free from material misstatement.

An audit involves performing procedures to obtain the audit evidence about the amounts and disclosures in the financial report. The procedures selected depend on the auditor's judgment, including the assessment of the risks of material misstatement of the financial report, whether due to fraud or error. In making those risk assessments, the auditor considers internal control relevant to the association's preparation of the financial report that gives a true and fair view, in order to design audit procedures that are appropriate in the circumstances, but not for the purpose of expressing an opinion on the effectiveness of the association's internal control. An audit also includes evaluating the appropriateness of accounting policies used and the reasonableness of accounting estimates made by the committee, as well as evaluating the overall presentation of the financial report.

We believe the audit evidence we have obtained is sufficient and appropriate to provide a basis for our audit opinion.

Melbourne Canberra



### Opinion

In our opinion, the financial report presents fairly, in all material respects, the financial position of Eastern Suburbs Football Association Inc as at 30 September 2020 and its financial performance for the year then ended in accordance with the accounting policies described in Note 1 to the financial statements, and the requirements of the Associations Incorporation Act 2009 (NSW).

Basis of Accounting and Restriction on Distribution

Without modifying our opinion, we draw attention to note 1 to the financial statements, which describe the basis of accounting. The financial report has been prepared to assist Eastern Suburbs Football Association Inc to meet the requirements of the Associations Incorporation Act 2009 (NSW). As a result, the financial report may not be suitable for another purpose.

MNSA Pty Crd

MNSA Pty Ltd

Mark Schiliro

Registered Company Auditor Member of the Institute of Chartered Accountants 79636 Registration Number 335255

Sydney, dated this 9th day of December 2020

# Eastern Suburbs Football Association Inc.

# CERTIFICATE BY MEMBERS OF THE COMMITTEE

- I, Nigel Singh and I, Adam Hartas, certify that:
  - a. We are members of the committee of Eastern Suburbs Football Association Inc.
  - b. We attended the Annual General Meeting (AGM) of the association held on 9 December 2019 and intend to attend the AGM scheduled for 14 December 2020
  - c. We are authorised by the attached resolution of the committee to sign this cartificate.
  - d. This annual statement shall be submitted to the members of the association at its AGM scheduled for 14 December 2020.

Signed at Sydney this 9th day of December 2020

Nigel Singh President

Treasurer

# **GROUND DEVELOPMENT FUND** FINANCIAL REPORT

FOR THE YEAR ENDED 30 SEPTEMBER 2020

# INCOME STATEMENT FOR THE YEAR ENDED 30 SEPTEMBER 2020

	Note	2020 \$	2019
Income			
Revenue		1,848	2.984
Expenditure		-,	_,
Other expenses		(10)	(10)
		1,838	2,974
Profit for the year	_	1,838	2,974
Total available for distribution		1,838	2,974
Distribution to beneficiaries		1,838	2,974
Balance at 30 September 2020		-	
Beneficiaries distribution			
Eastern Suburbs Football Assoc		1,838	2,974
		1,838	2,974

# BALANCE SHEET AS AT 30 SEPTEMBER 2020

	Note	2020 \$	2019 \$
ASSETS			
CURRENT ASSETS			
Cash and cash equivalents		632,672	630,834
Trade and other receivables	3		
TOTAL CURRENT ASSETS		632,672	630,834
TOTAL ASSETS		632,672	630,834
LIABILITIES			
CURRENT LIABILITIES			
Trade and other payables	4	632,672	630.834
TOTAL CURRENT LIABILITIES		632,672	630,834
TOTAL LIABILITIES		632,672	630,834
NET ASSETS (LIABILITIES)			-
EQUITY			
Retained earnings			
Current year earning			-
TOTAL EQUITY			

# NOTES TO THE FINANCIAL STATEMENTS FOR THE YEAR ENDED 30 SEPTEMBER 2020

The financial statements cover Eastern Suburbs Football Association Ground Development Fund and have been prepared in accordance with the Trust deed to meet the needs of stakeholders and to assist in the preparation of the tax return.

Comparatives are consistent with prior years, unless otherwise stated.

# Basis of Preparation

The Trust is non reporting since there are unlikely to be any users who would rely on the general purpose financial statements.

The special purpose financial statements have been prepared in accordance with the significant accounting policies described below and do not comply with any Australian Accounting Standards unless otherwise stated.

The financial statements have been prepared on an accruals basis and are based on historical costs modified, where applicable, by the measurement at fair value of selected non current assets, financial assets and financial liabilities.

Significant accounting policies adopted in the preparation of these financial statements are presented below and are consistent with prior reporting periods unless otherwise stated.

#### 2 Summary of Significant Accounting Policies

# Cash and Cash Equivalents

Cash and cash equivalents comprises cash on hand, demand deposits and short-term investments which are readily convertible to known amounts of cash and which are subject to an insignificant risk of change in value. Bank overdrafts also form part of cash equivalents and are presented within current liabilities on the balance sheet.

# NOTES TO THE FINANCIAL STATEMENTS FOR THE YEAR ENDED 30 SEPTEMBER 2020

# Revenue and Other Income

Revenue is recognised when the amount of the revenue can be measured reliably, it is probable that economic benefits associated with the transaction will flow to the entity and specific criteria relating to the type of revenue as noted below, has been satisfied.

Revenue is measured at the fair value of the consideration received or receivable and is presented net of returns, discounts and rebates.

### Interest revenue

Interest revenue is recognised using the effective interest rate method.

### Rendering of services

Revenue in relation to rendering of services is recognised depends on whether the outcome of the services can be measured reliably. If this is the case then the stage of completion of the services is used to determine the appropriate level of revenue to be recognised in the period. If the outcome cannot be reliably measured then revenue is recognised to the extent of expenses recognised that are recoverable.

# NOTES TO THE FINANCIAL STATEMENTS FOR THE YEAR ENDED 30 SEPTEMBER 2020

_		2020 \$	2019 \$
3	Trade and Other Receivables		
	Current		
	Trade Debtors		
4	Trade and Other Payables		
	Current		
	Other Creditors	20,398	18,560
	Ground Development Fund	612,274	612,274
		632,672	630,834
5	Beneficiaries		
	Eastern Suburbs Football Assoc		
	Share of profit	1,838	2.974
	Distribution to Beneficiaries	(1,838)	(2,974)
	Total Beneficiaries Funds		

# EASTERN SUBURBS FOOTBALL ASSOCIATION GROUND DEVELOPMENT FUND Statement by Members of the Committee

The committee has determined that the trust is not a reporting entity and that this special purpose financial report should be prepared in accordance with the accounting policies outlined in Note 1 to the financial statements.

In the opinion of the committee the financial report:-

- Present a true and fair view of the financial position of Eastern Suburbs Football Association Ground Development Fund as at 30 September 2020 and its performance for the year ended on
- At the date of this statement, there are reasonable grounds to believe that Eastern Suburbs Football Association Ground Development Fund will be able to pay its debts as and when they fall

This statement is made in accordance with a resolution of the Committee and is signed for and on behalf of the Executive Committee by:

Nigel Single President

Adam Hartas Treasurer

Signed at Sydney this 9th day of December 2020



### INDEPENDENT AUDITOR'S REPORT TO THE UNIT HOLDERS OF EASTERN SUBURBS FOOTBALL ASSOCIATION GROUND DEVELOPMENT FUND

### Report on the Financial Report

We have audited the accompanying financial report of Eastern Suburbs Football Association Ground Development Fund (the Fund), which comprises the balance sheet as at 30 September 2020, the income statement, notes comprising a summary of significant accounting policies and other explanatory information and the statement by Members of the Committee.

Trustees' Responsibility for the Financial Report

The trustees of the Fund are responsible for the preparation and fair presentation of the financial report in accordance with Australian Accounting Standards (including Australian Accounting Interpretations) and the Fund's Constitution and for such internal control as the trustees determine is necessary to enable the preparation and fair presentation of the financial report that is free from material misstatement, whether due to fraud or error.

Auditor's Responsibility

Our responsibility is to express an opinion on the financial report based on our audit. We conducted our audit in accordance with Australian Auditing Standards. Those standards require that we comply with relevant ethical requirements relating to audit engagements and plan and perform the audit to obtain reasonable assurance about whether the financial report is free from material misstatement.

An audit involves performing procedures to obtain audit evidence about the amounts and disclosures in the financial report. The procedures selected depend on the auditor's judgment, including the assessment of the risks of material misstatement of the financial report, whether due to fraud or error. In making those risk assessments, the auditor considers internal control relevant to the Fund's preparation and fair presentation of the financial report in order to design audit procedures that are appropriate in the circumstances, but not for the purpose of expressing an opinion on the effectiveness of the Fund's internal control. An audit also includes evaluating the appropriateness of accounting policies used and the reasonableness of accounting estimates made by the trustees, as well as evaluating the overall presentation of the financial report.

MNSA Pty Ltd ABN 59 133 605 400 Sydney NSW 2000

Level 1, 283 George St Sydney NSW 2000 Fax (02) 9299 0901 GPO Box 2943 Sydney 2001 Email admin@mnsa.com.au

Melbourne

Canberra



We believe that the audit evidence we have obtained is sufficient and appropriate to provide a basis for our audit opinion.

Independence

In conducting our audit, we have complied with the independence requirements of Australian professional ethical pronouncements.

Auditor's Opinion

In our opinion the financial report gives a true and fair view of the financial position of Eastern Suburbs Football Association Ground Development Fund, as at 30 September 2020 and of their performance and cash flows for the period then ended in accordance with Australian Accounting Standards and the Fund's Constitution.

MNSA Pty LAD

MNSA Pty Ltd

Mark Schiliro

Registered Company Auditor

Member of the Institute of Chartered Accountants 79636

Registration Number 335255

Dated in Sydney this 9th day of December 2020.

# TECHNICAL DIRECTOR & COACHING AND TECHNICAL DEVELOPMENT DIRECTOR'S REPORT

Like many industries and environments, 2020 presented many challenges for the ESFA Technical Department. The sudden cessation of all football activity prior to the season commencing disrupted all planned coach education courses along with all club football and pathway programs. However, with the challenges presented it also allowed for opportunity and review on how we conduct our programs.

Prior to the imposed lock down, ESFA managed to support several member clubs by conducting community coaching courses and workshops, including the new Game Leader workshop designed to support our young game leaders tasked by clubs to support the Miniroos program. This gave ESFA the opportunity to deliver a consistent message on recommendations for how Miniroos should be played at each club. The club-based workshops were a success with participants gaining valuable guidance for the season ahead and sampling what a formal course may look like. However, many proposed courses had to be postponed due to the lock down. These courses restarted in late June and met the guidelines for COVID management mandated by the State Government, which limited the number of participants and how courses could be delivered. Despite this, ESFA delivered successful courses with many new and existing coaches attending the Grassroots and Skill Training Courses.

With the easing of restrictions, ESFA also confirmed its FFA/FNSW C-Licence which will be held in November of 2020, continuing into the new year.

There is a lot to look forward to in 2021 for Coach Education at ESFA. New initiatives such as a Female Only coaching course, online resources to be launched on the ESFA Website and further specifically targeted workshops, will be rolled out to further compliment the courses that are currently being offered.

ESFA continued its association and work with Sydney FC through the delivery of several Skill Training Programs, Holiday camps and its Schools program. The programs where overseen by Sarah Ferris the new Sydney FC/ ESFA game development officer. These programs grew significantly and next year we look to expand the Skills Training Program utilising a new training venue and also conducting the first ESFA/Sydney FC Schools Cup. This initiative, in line with our Schools Program, will help promote football in the region and recruit new school age players into our member clubs.



ESFA also created two new programs, the ESFA Minis and the 'Come Try' program. The ESFA Minis program is aimed at our youngest footballers (u2-u5) giving them an introduction to football. Based on the registrations so far, 2021 will see this program increase offering more session times and availability.

The 'Come Try' program launched in conjunction with the National Centre of Indigenous Excellence (NCIE) is structured to provide an opportunity for young indigenous children to try football. The weekly session conducted by our expert ESFA coaches was held at NCIE in Redfern. Through this program, ESFA were able to send 2 young footballers to Dubbo to compete and represent ESFA at the Indigenous Football Week Gala Day coordinated by the John Moriarty Foundation. We look forward to supporting this program and growing it at several Eastern Suburbs locations.

Despite the season disruption, our ESFA SAP and Girls SAP teams performed exceptionally well under the guidance of our new SAP Technical Director, James Webb. Our young players showed their resilience in trying times and developed in the ESFA way. As always, many of our players who have graduated from our program will join NPL 1 and 2 teams to continue their footballing journey. The program is looking promising for season 2021 and we look forward to continuing to work with these talented young players. I would like to take this opportunity to thank all the coaches, managers and parents for their continued support for the program.

For the first time, ESFA ran a Youth League program in conjunction with UNSW FC and competed in the NPL 2 Youth competition. With only 6 weeks to set up all aspects of a Youth Club, ESFA can be very proud of its

achievements. 64 players across the 4 teams were signed,

with the majority of players coming from the ESFA SAP program and the local member clubs. In a very short space of time in November 2020, ESFA recruited 8 coaches, 4 team managers and a youth convenor all managed through my role as Technical Director and supported by the ESFA office. A special thank you goes to Laura Ruvinsky (convenor) and Lucas Pacheco (Youth League Technical Director) for their guidance and care in this program. Unfortunately the UNSW FC committee has decided not to renew the MOU and will lead the program in 2021. We wish all the players joining or continuing in this program and the UNSWFC all the best.

2021 will see new programs and initiatives come to life, with the expansion of the Centre of Excellence. There will be an emphasis on Women's Football over the next two years in the lead up to the FIFA Women's World Cup which is to be held in Australia, and further developments and programs will be rolled out during this time with an expected and exciting growth in female participation.

Finally, thank you to the ESFA staff and Board, in particular our General Manager, Bill Kostandas, our President Nigel Singh and our Board Director, Dr. Andrew Field, for their support and commitment to expand football in the region. We all look forward to an exciting but 'more normal' season in 2021.

#### Jaime Gomez

Technical Director and

#### **Dr Andrew Field**

Director Coaching and Technical Development



# MINIROOS AND JUNIOR FOOTBALL DIRECTOR'S REPORT

Hello all, my name is Glen Overton. I am new to ESFA this year and would like to thank you all for welcoming me on board.



Unfortunately with the disrupted season and the restrictions we had to endure, I wasn't able to get out and meet as many of you as I would have liked however, those of you I've met on grand final days and Judiciaries, it has been a good experience.

Congratulations to all the Grand Final winners and all teams that took the field, including our MiniRoos divisions. Other than the obvious, 2020 was a season with minimal disruptions, football wise. Most games were played competitively and most importantly, in good spirit.





Personally, I think regardless of results and the myriad of disruptions, it has been a fantastic success. Getting our players on the park and giving people some resemblance of normality has been the driving goal, not just for ESFA, but the greater football management in general.

This is not at all possible though without you, our volunteers, club management, coaches, managers and sponsors. On behalf of the Board I will take this opportunity to sincerely thank you all particularly in such trying times.



Of course, nothing is possible without our ESFA staff. Bill, Caroline, Jamie, Richard and Chelsea our Junior Co-ordinator. Their effort has been herculean taking into consideration the disruption and uncertainty surrounding their jobs. They all managed to power through and were able to deliver a successful season. Many Thanks.

To my fellow Board members, I am grateful for the opportunity you have given me and look forward to working with everyone in the seasons ahead. It has been a pleasure. A particular shout out to Nigel Singh, our President, for his support, guidance, vision and tireless work he puts in for ESFA and the community.

With some new initiatives and direction in planning for 2021 I am confident it'll be a great season.

Thank you all again for getting through this most difficult of times and banding together for each other.

Have a safe and happy break, all the best to you and those close.



Director of Junior and MiniRoos Football



# JUNIOR FOOTBALL COMPETITIONS COORDINATOR'S REPORT

#### **MINIROOS FOOTBALL**

The MiniRoos have had a sucessful year in 2020, majority of games were played with only one or two weekends washed out.

This year we only did one major regrading, and then regraded only in exceptional circumstances, which was great as this caused less confusion and indicates that clubs have graded their MiniRoos correctly. This was a main point from last year's season to fix for 2020.

A positive change this season was less forfeits to Sunday teams! We have struggled with this issue over the last few years and it is a nice to see those teams out and playing every weekend!

Unfortunately, due to Covid-19, we were unable to hold any U6 & U7 Gala Days. We hope next year to be able to hold these events again as they are always a huge success and a lot of fun!







Set timeslots for both Saturday and Sunday competitions continue to be a big success as this allows for greater planning for both the office and parents/families. The differing timeslots for girl's competitions dependant on location is a slight issue but with enough warning given, all seemed okay with any changes.

I personally would wish to thank and acknowledge the patience and understanding of the MiniRoos clubs and volunteers this season. It has been a tough year, yet you have all continued to push on for the kids! A big thank you also must go to Gerry Frittmann who was the MiniRoos Chair for 2020, his support is always greatly appreciated.



#### **JUNIORS**

This season was an interesting one for all. We began 3 months later than normal but still managed to pull a season together, which is credit to all our hardworking clubs and volunteers! Thank you for your perseverance this year and getting on with what needed to be done.

Congratulations to all our Premiers and Grand Final winners! Although it did not look like a normal end of year, it was still a season to be celebrated. We had Grand Final matches held from Christison Park through to L'Estrange Park which created a different dynamic, but we still saw some brilliant football.

This season we only had 5 U18 teams, which meant they struggled to play a full season due to byes and wash outs, hopefully next year this competition will have a larger scope to allow for more matches to be played.

Our girls enjoyed a full season with 10 team competitions in the G13's and G15's. Our G17's started with 9 teams but due to Covid, had one withdraw. Each of these divisions have grown in size this year which is great to see and I hope to see them continue to grow and within the next few years have the possibility of two divisions.

Thank you for the support from Glen Overton who took on the role of Junior and MiniRoos Director this year.



Appreciation to all the Clubs and their volunteers for supporting the MiniRoos and Juniors this season.

A big thank you to all the support I have received this year from the office staff, especially Caroline. Her knowledge and encouragement has been a great help in getting through the year. Bill and Nigel's direction and assistance has also been imperative to the Junior & MiniRoos season and I cannot thank them enough.

It has been a pleasure working with you all and look forward to a successful 2021!

#### Chelsea Brennan

Junior Football Coordinator



# SENIOR FOOTBALL DIRECTOR'S REPORT

The Covid-19 pandemic has caused the most significant disruption to the worldwide sporting calendar since world War II across the world and to varying degrees, sports events have been cancelled or postponed. Within our own small football community, we had no hope or very little hope to play any games this season. But we managed to play a short season which we should be thankful for.

Our Association survived and work on our competition started to take place, with uncertainty in mind. Several scenarios were presented by SFMC and the office for our senior competition games, depending on our final registrations' numbers and tentative dates of the kick-off. We could not wait to get into the field and play our beloved game of football. To our surprise and delight we almost had the same number of teams this season, except our women were down by 4 teams which we hope for their return in 2021. As usual, we had to face a few other disruptions as well including the bad weather!





#### **WOMEN'S FOOTBALL**

Once again we witnessed a great display of football from all our women's teams. My sincere congratulations to all the participants. Our inaugural WPL division was up to 7 teams this season, for the 1st time in years and we are committed with your help and support, to build a 10 teams comp for next season.

#### **MEN'S FOOTBALL**

We managed to have the same number of teams as last year. With our Saturday competitions again, our men continued to enjoy their Saturday football. We continue to witness a high level of football in these competitions and we see no reason that Saturday football numbers will slow down. The rest of our AA men's, O35s & O45s had a successful season as well. Congratulations to all our participants, Premiers and Champions.

Men's Premier League - Men's Premier League expanded to11 teams this season, with planning to be made by SFMC and MPLC to ensure more expanded competition to be achieved in 2021. Well done to all our championship's teams. Congratulations to Premiers and Champions.

Thank you to Adam, Sarah and Caroline for the team work needed in 2020.

I would like to take this opportunity and thank you all for trusting me to serve as Director of Senior Football over the years, but the time has come for me to step down and move on to other missions in my life. It has been 11 years that I have been involved in different





capacities volunteering for ESFA. Although I have experienced ups and downs, it has been a very rewarding experience for me, and I would not change it with any other. My passion for the game along with the support and respect of all the wonderful gentlemen that I have worked with within the ESFA Board, support from different ESFA committees and the office, provided me with tremendous confidence that I could do what I loved to do for my football community, at management level. I encourage more women to take part in leadership and management positions within our Association with such high female participants in the game.

We need more female coaches and match officials. We have a suitable environment and supporting system in place within our organisation to increase the number of the talented female pool, in the future.

Thank you ESFA and clubs for the opportunity.

Best wishes to you all.

#### Jaleh Shafie

Director of Senior Football







# SENIOR FOOTBALL COMPETITIONS COORDINATOR'S REPORT

# together

/təˈgɛðə/

#### adverb

# 1. with cooperation and interchange.

How often in 2020 did we hear "we're all in this together"? In football it was a catch cry we were proud to use.

All the pre-Covid work we had done came crashing down on March 24th when the office closed. We did not stop though. We continued to move forward to ensure should football become our biggest mental health saviour, that we would be ready. We reopened the office on June 15th going back to full time employment and it was a race to ensure everyone was ready and on the fields by July 4th. When we look back and realise the enormity of what was achieved, we should look back in awe and with pride - together.



Of course, not everything was perfect. We acknowledge errors were made and we learn from these as we move forward to 2021.

When grading was originally ready, there were 10 team competitions however, in our need to move forward post-Covid, we ensured most of our competitions consisted of 8 teams. This led to some debate from Clubs in the initial stages, though their underpinning of our direction was in the majority. We understood some teams would potentially struggle. We would however like to point out some good news stories regarding this perception. Sydney CBD were concerned when ESFA graded their team into AA3 (Sat). They finished second on the ladder. Heffron Hawks were concerned when ESFA graded their new team into AA1 (Sat). They



finished second on the ladder and ensured one of the greatest Grand Finals was with them when a goal in the last kick of play, gave the Championship to the League winners Queens Park.

The AA7 (Sat) and the AA7 Sunday became two of the most highly contested divisions. There were several Leagues decided on the final weekend of football in both Women's and Men's competitions. Our AAW2 and AAW3 were incredibly close! Football was exciting and popcorn inducing.

We spent many a Saturday morning and Sunday morning when it rained, moving games to open grounds, to avoid too many mid weeks. This kept the season on track, and we thank our Clubs for cooperating and our early morning texting will be missed!

Our statistics are available through tables provided within our Annual Report showing all Leagues in their entirety.

Our WPL while not the 10-team competition we hoped for pre-Covid-19 had 7 teams this season which is higher than previous seasons and the start of greater things to come. Three Clubs have been advised they will be promoted to WPL in 2021 providing the 10-team competition that we have aspired to for many seasons. The WPL for the first time in history became the top billed Grand Final ahead of the AAM1 Grand Final. This season we were privileged to have State Member for Coogee, Dr. Marjorie O'Neill as the Patron of the



Competition, presenting the trophies and medals at the Grand Final.

We acknowledge Coogee United as Premiers after an undefeated season, another first in the Women's Competition. We also acknowledge Pagewood Botany who early on in the competition were provided the opportunity to drop down a division and were determined to be part of the solution in Women's football and remained in the WPL and used the season for learning and experience.

Our Men's Premier League came down to goal difference in both grades! The Men's Premier League were tested this season with 22 rounds completed in 17 weeks. A testament to their players, club administration, coaches and managers. There were weeks when we all thought we were not always going to get there. We did. Together.

Glebe Wanderers Premiers in First Grade and Champions in First Grade and Reserve Grade, with Phoenix Premiers in Reserve Grade.



We experienced tragedy this season within our football family with the passing of George Lundy, Pagewood Botany and ESFA Life Member, Deklan Gilmartin, Coogee United Men's Premier League and Deborah Dahdah, Waverley Old Boys. These were the saddest of times for so many within our community, yet football became the glue that kept us all together.

Season 2020 was successful as far as one can measure success during these unknown times. Football was played and while lessons were learned for the future of football in ESFA, we can not underestimate the difference football itself made to many in life.

I personally wish to acknowledge the resilience, strength, and spirit of our General Manager Bill Kostandas who whilst combatting his own personal circumstances, has kept football on the parks and the staff motivated and supported. Without Bill's and ESFA President Nigel Singh's working with our Councils, Governing bodies and Government, our season may not have gone for as long nor could it potentially not have been played. Bill is one of ESFA's greatest assets and I thank him for his constant support to all things football and beyond.

My thanks are sincerely given to my fellow teammates at ESFA; Chelsea, Jaime, Richard and Sarah for keeping the laughter flowing when the stresses of football were overwhelming. As a team, we have grown a lot and worked together for the entire football community.

The Board of ESFA is dedicated to the improvement of football in the area and equally dedicated in the support of staff. Thank you to all our Board with thank you to the forever measured and morale lifting advice from Nigel Singh (on speed dial), Glen Overton, Roy Belcher, John Harris and Jaleh Shafie.

Thank you also to the FMC Jaleh, Adam Gwynne and Sarah Ferris as well as MPL Chair Leighton Robins for endless emails, laughs and good decisions.

My greatest thanks and acknowledgement are for all the Club volunteers who have provided invaluable underpinning of all senior football this season. "No one is more cherished in this world than someone who lightens the burden of another." Players play football, volunteers make it happen.

We look forward to some sort of "normality" returning in 2021 and further growth of football in the Eastern Suburbs. See you on the parks!

Caroline Oakes-Ash Competitions Coordinator

















## **DISCIPLINARY REPORT**

2020 once again was a challenge for the administration of the Judiciary. Match Official abuse decreased from 2019. Violent Conduct increased significantly from previous seasons.

There were 15 Club Citations, 14 Player Citations and 6 Coach Citations. There were 35 total incidents cited and in considering that 2019 which was a longer season had 38 citation hearings, this is disappointing as well as concerning.

Clubs were cited based on player, coach/RTO or spectator behaviour. Clubs must remember that fines and bonds may apply when dealing with disciplinary issues.

10 times hearing was requested from suspended parties. On average that meant 2 hearings a week with cited parties and requested.

One Appeal was held by ESFA.

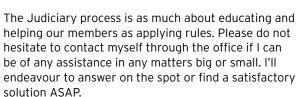
Players were issued 182 red cards over the season based on the following codes:

Code	Amount
R1 (Serious Foul Play)	22
R2 (Violent Conduct)	40
R4/R5 (Denying Obvious Goal Scoring Opportunity)	13
R6 (Using Offensive Language)	24
R7 (Second Caution)	83

ESFA is extremely grateful for the contributions of Simon Philips, John Harris, Richard Baldwin, Ron Ogilvie, Roy Belcher, Lisa Thorn, Adam Hartas, Nigel Singh, Laurie Archer and Leighton Robins. Volunteers in football are our lifeblood and if seeking to assist ESFA in the Judiciary process, please contact the General Manager.

We are always open to suggestions and welcome ideas and opinions.





Thank you to Caroline for her continual commitment to the process.

Have a happy, safe and COVID free break. Looking forward to season 2021.

#### Glen Overton

Disciplinary Committee



#### REFEREES COORDINATOR'S REPORT

2020 has been an interesting season for all who are involved in football. We were lucky that we had a relatively full season of football compared to many other areas of Australia.

First and foremost I want to thank all of our referees who refereed during the season, especially those who helped cover many weeks of mid-week matches. Your hard work on and off the field meant we achieved a coverage rate of 87% of matches having a referee. Thank you.

I also want to thank the Clubs who helped getting players and teams onto the field, without you the season would not have been possible.

Level 4 Referee training courses were held in February and March with a total of 60 referees gaining their qualifications. In addition, Level 3 Referee and Level 2 (Theory) Referee upgrade courses were conducted.

I also conducted a Level 3 Instructor course which means four additional instructors are now able to run Level 4 and Level 3 Referee courses for ESFA.

The implementation of temporary dismissals for dissent was widened to include all adult competitions as well as U18 Boys. In 2019 we had a reduction of 45% in dissent within the Men's Championship competitions. 2020 saw a reduction of 20% in the number of cautions for dissent. While this is an improvement, more work is needed by all involved to reduce incidents where players or coaches show dissent towards a match official's decision by word and/or action.

#### REFEREE COVERAGE STATISTICS

TOTAL										
Year	Matches	Ref Cov	AR1	AR2						
2020	1,917	87%	35%	19%						
2019	2,451	90%	37%	21%						
2018	2,605	84%	33%	18%						
2017	2,755	82%	26%	17%						

JUNIOR										
Year	Matches	Ref Cov	AR1	AR2						
2020	482	84%*	66%	44%						
2019	635	89%	68%	48%						
2018	729	84%	56%	37%						
2017	870	79%	33%	29%						

SENIOR											
Year	Matches	Ref Cov	AR1	AR2							
2020	1,435	89%	24%	10%							
2019	1,816	90%	26%	12%							
2018	1,915	84%	25%	10%							
2017	1,885	84%	22%	11%							

\*Average availability of our 16-18 year old referees on Sundays was 38% which meant we were unable to cover all U14-G17 matches.



#### **MAJOR GRAND FINAL APPOINTMENTS FOR 2020**

Men's Premier League First Grade						
Referee	Mark Dungey					
Assistant Referees	Amber Morris Marco Alberto					
Fourth Official	David Kolacek					

Men's Premier League Reserve Grade							
Referee Isaac Barnes							
Assistant Referees	John Raffo Jake Kyriazis						
Fourth Official	Matt Lodden						

Women's Premier League	
Referee	Amber Morris
Assistant Referees	John Raffo Geoffrey Zhang

Men's Division 1	
Referee	Felix Tan
Assistant Referees	Mark Dungey Oliver Argent





To our Branch Coach, the highly regarded Jack Bell, who has been an enormous help to me during not only 2020 but also the last two years as well - thank you!

To the board members, especially Nigel and Roy, who worked tirelessly during the testing times of 2020 to not only get the season underway, but to also keep the ESFA staff employed. My sincere thanks for that work and your support of myself over the past few months.

To my colleagues Bill, Caroline, Jaime and Chelsea, I don't think all clubs truly appreciate the number of hours outside of the office that you work to keep our clubs, teams, players and team officials 'on the park'. Your personal support has also been greatly appreciated.

2020 was a challenging yet rewarding year and let's hope 2021 returns to at least semi-normality.

**Richard Beazley** Referee Coordinator



# 2020 PREMIERS AND LEAGUE CHAMPIONS - BOYS

Competition Name	Premiers	Champions	Runners-Up
U12 Championship 2020	Pagewood Botany Black	Easts	Pagewood Botany Black
U13 Championship 2020	Queens Park	Pagewood Botany Reds	Easts
U13 Division 02 2020	Mascot Kings	Mascot Kings	Pagewood Botany Brass
U13 Division 03 2020	Maroubra United Pumas	Pagewood Botany Ascending	Maroubra United Tigers
U14 Championship 2020	Maccabi Hakoah Seagulls	Maccabi Hakoah Seagulls	Dunbar Rovers
U15 Championship 2020	Dunbar Rovers	Mascot Kings A	Dunbar Rovers
U15 Division 02 2020	Glebe Wanderers	N/A	N/A
U16 Championship 2020	Pagewood Botany Pigeons	N/A	N/A
U18 Championship 2020	Dunbar Rovers	Dunbar Rovers	Maccabi Hakoah A

# **U12 Championship**

Pos	Team	Р	W	L	D	F	Α	GD	PTS
1	Pagewood Botany FC U12 Black	10	7	2	1	29	20	9	22
2	Easts FC U12	10	7	3	0	28	16	12	21
3	Maccabi Hakoah FC U12	10	6	4	0	25	20	5	18
4	Dunbar Rovers FC U12	10	4	4	2	16	16	0	14
5	Glebe Wanderers FC U12	10	2	7	1	12	32	-20	7
6	Maroubra United FC U12	10	2	8	0	14	20	-6	6

# **U13 Championship**

Pos	Team	Р	W	D	L	FF	FG	For	Agst	GD	PTS
1	Queens Park FC U13	8	6	1	1	0	0	24	4	20	19
2	Pagewood Botany FC U13 Reds	8	6	1	0	0	1	20	12	8	19
3	Easts FC U13	8	2	1	5	0	0	12	19	-7	7
4	Maccabi Hakoah FC U13 Hawks	8	1	1	5	1	0	16	27	-11	7
5	Dunbar Rovers FC U13	8	2	0	6	0	0	7	17	-10	6

#### U13 Division 2

Pos	Team	Р	W	D	L	FF	FG	For	Agst	GD	PTS
1	Mascot Kings FC U13	9	8	1	0	0	0	43	10	33	25
2	Maroubra United FC U13 Cougars	9	5	1	3	0	0	30	15	15	16
3	Glebe Wanderers FC U13 Blue	9	5	1	3	0	0	26	15	11	16
4	Pagewood Botany FC U13 Brass	9	4	2	3	0	0	30	21	9	14
5	Maccabi Hakoah FC U13 Eagles	9	4	1	4	0	0	23	23	0	13

## **U13 Division 3**

Pos	Team	Р	W	D	L	FF	FG	For	Agst	GD	PTS
1	Maroubra United FC U13 Pumas	4	3	1	0	0	0	10	4	6	10
2	Pagewood Botany FC U13 Ascending	4	2	1	1	0	0	5	4	1	7
3	Maroubra United FC U13 Tigers	4	2	0	2	0	0	6	4	2	6
4	Maccabi Hakoah FC U13 Seagulls (S)	4	1	1	2	0	0	6	4	2	4
5	Pagewood Botany FC U13 Bunnies	4	0	1	3	0	0	2	13	-11	1

**U14 Championship** 

Pos	Team	Р	W	D	L	FF	FG	For	Agst	GD	PTS
1	Maccabi Hakoah FC U14 Seagulls (S)	9	8	0	0	1	0	47	5	42	27
2	Dunbar Rovers FC U14	9	7	1	1	0	0	49	7	42	22
3	Mascot Kings FC U14 A	9	7	1	1	0	0	44	7	37	22
4	Maccabi Hakoah FC U14 Hawks	9	5	0	3	0	1	12	15	-3	15
5	Pagewood Botany FC U14 Los Tigres	9	4	0	5	0	0	19	22	-3	12
6	Heffron Hawks FC U14	9	3	1	4	0	1	25	24	1	10
7	Maroubra United FC U14	9	3	1	5	0	0	18	27	-9	10
8	Pagewood Botany FC U14 Panthers	9	3	0	6	0	0	9	28	-19	9
9	Pagewood Botany FC U14 Warriors	9	0	1	7	1	0	8	39	-31	4
10	Mascot Kings FC U14 B	9	0	1	8	0	0	4	61	-57	1

U15 Championship

Pos	Team	Р	W	D	L	FF	FG	For	Agst	GD	PTS
1	Dunbar Rovers FC U15	9	7	0	2	0	0	44	12	32	21
2	Mascot Kings FC U15 A	9	6	1	2	0	0	32	10	22	19
3	Maccabi Hakoah FC U15 A	9	4	3	2	0	0	17	17	0	15
4	Waverley Old Boys FC U15	9	2	1	2	0	0	14	22	-8	12
5	Easts FC U15	9	2	3	4	0	0	20	19	1	9
6	Maroubra United FC U15	9	1	2	6	0	0	14	42	-28	5

# U15 Division 2

Pos	Team	Р	W	D	L	FF	FG	For	Agst	GD	PTS
1	Glebe Wanderers FC U15	12	8	1	2	1	0	38	11	27	28
2	South East Eagles FC U15	12	5	1	1	1	0	32	18	14	25
3	Pagewood Botany FC U15 Tigers	10	4	2	4	0	0	29	22	7	14
4	Queens Park FC U15 Dragons	10	4	0	5	0	1	20	31	-11	12
5	Queens Park FC U15 Rangers	11	3	3	5	0	0	18	34	-16	12
6	Mascot Kings FC U15 B	11	3	2	6	0	0	24	34	-10	11
7	Maccabi Hakoah FC U15 B	11	1	1	8	0	1	13	36	-23	4

## **U16 Championship**

	_	_									5-6
Pos	Team	Р	W	D	L	FF	FG	For	Agst	GD	PTS
1	Pagewood Botany FC U16 Pigeons	11	8	3	0	0	0	62	7	55	27
2	Maccabi Hakoah FC U16 A	11	8	3	0	0	0	46	10	36	27
3	Maroubra United FC U16	11	5	3	3	0	0	31	16	15	18
4	Maccabi Hakoah FC U16 B	11	4	1	6	0	0	17	26	-9	13
5	Mascot Kings FC U16	11	4	1	6	0	0	17	34	-17	13
6	Pagewood Botany FC U16 Fernando's Team	12	3	1	8	0	0	18	45	-27	10
7	Pagewood Botany FC U16 Goal Diggers	11	1	0	10	0	0	10	63	-53	3

# **U18 Championship**

Pos	Team	Р	W	D	L	FF	FG	For	Agst	GD	PTS
1	Dunbar Rovers FC U18	7	3	1	1	2	0	32	12	20	16
2	Maccabi Hakoah FC U18 A	7	4	0	1	1	1	25	15	10	15
3	Queens Park FC U18	7	3	1	2	1	0	26	10	16	13
4	Pagewood Botany FC U18	7	3	0	4	0	0	18	16	2	9
5	Maccabi Hakoah FC U18 B	8	0	0	5	0	3	1	49	-48	0





# **2020 PREMIERS AND LEAGUE CHAMPIONS - GIRLS**

Competition Name	Premiers	Champions	Runners-Up
G13 Championship 2020	Easts Stingrays	Maroubra United Matildas	Easts Stingrays
G15 Championship 2020	Queens Park Cheetahs	Queens Park Waterdragons	Queens Park Cheetahs
G17 Championship 2020	Maroubra United A	Maroubra United A	Queens Park Barcelona

## **G13 Championship**

Pos	Team	Р	W	D	L	FF	FG	For	Agst	GD	PTS
1	Easts FC G13 Stingrays	9	9	0	0	0	0	49	8	41	27
2	Maroubra United FC G13 Matildas	9	6	2	1	0	0	35	15	20	20
3	Maroubra United FC G13 Girl Power	9	6	1	2	0	0	43	20	23	19
4	Pagewood Botany FC G13 Red	9	5	2	2	0	0	24	21	3	17
5	Pagewood Botany FC G13 White	9	4	1	4	0	0	29	25	4	13
6	Queens Park FC G13 Piranhas	9	3	2	3	0	1	27	28	-1	11
7	Queens Park FC G13 Super Sharks	9	2	2	4	1	0	17	20	-3	11
8	Queens Park FC G13 Panthers	9	2	1	6	0	0	14	47	-33	7
9	Maroubra United FC G13 Hurricanes	9	0	2	7	0	0	3	25	-22	2
10	Queens Park FC G13 Soccerstars	9	0	1	8	0	0	6	38	-32	1

# **G15 Championship**

Pos	Team	Р	W	D	L	FF	FG	For	Agst	GD	PTS
1	Queens Park FC G15 Cheetahs	9	8	1	0	0	0	34	5	29	25
2	Easts FC G15	9	8	0	1	0	0	33	8	25	24
3	Queens Park FC G15 Waterdragons	9	6	1	2	0	0	33	6	27	19
4	Maroubra United FC G15 A	9	5	1	3	0	0	29	9	20	16
5	Pagewood Botany FC G15 Diamonds	9	4	0	4	1	0	27	14	13	15
6	Queens Park FC G15 Wildcats	9	4	2	3	0	0	20	15	5	14
7	Queens Park FC G15 Wombats	9	2	1	6	0	0	7	26	-19	7
8	Maccabi Hakoah FC G15 Superstars	9	1	1	6	0	1	11	46	-35	4
9	Maroubra United FC G15 B	9	1	1	7	0	0	5	48	-43	4
10	Mascot Kings FC G15	9	0	2	7	0	0	5	27	-22	2

## **G17** Championship

	- indinipionionip										
Pos	Team	Р	W	D	L	FF	FG	For	Agst	GD	PTS
1	Maroubra United FC G17 A	8	6	0	1	1	0	45	8	37	21
2	Queens Park FC G17 Barcelona	8	5	1	1	1	0	21	9	12	19
3	Mascot Kings FC G17	8	4	2	1	1	0	36	9	27	17
4	Maroubra United FC G17 B	8	4	1	2	1	0	36	15	21	16
5	Heffron Hawks FC G17	8	4	0	3	1	0	22	15	7	15
6	Queens Park FC G17 Jets	8	1	0	6	1	0	14	18	-4	6
7	Pagewood Botany FC G17 Tennis	8	1	0	6	1	0	13	25	-12	6
8	Queens Park FC G17 Redbacks	8	1	0	6	1	0	10	50	-40	6
9	Reddam House G17	8	0	0	0	0	8	0	48	-48	0

# **2020 PREMIERS AND LEAGUE CHAMPIONS - MEN**

Competition Name	Premiers	Champions	Runners-Up
Men's Premier League First Grade 2020	Glebe Wanderers	Glebe Wanderers	Coogee United
Men's Premier League Reserve Grade 2020	Phoenix	Glebe Wanderers	Phoenix
AAM Division 01 2020	South East Eagles	Coogee United	South East Eagles
AAM Division 01 (Sat) 2020	Queens Park	Queens Park	Heffron Hawks
AAM Division 02 2020	Coogee United	UNSW	UNSW
AAM Division 03 2020	Waverley Old Boys	Waverley Old Boys	Coogee United
AAM Division 03 (Sat) 2020	Queens Park	Queens Park	Sydney CBD
AAM Division 04 2020	Coogee United A	Coogee United A	Dunbar Rovers
AAM Division 05 2020	Lokomotiv Cove A	Lokomotiv Cove A	Lions
AAM Division 05 (Sat) 2020	Queens Park	Queens Park	Maroubra United Gold
AAM Division 06 2020	Randwick City	Randwick City	Sydney Uni
AAM Division 07 2020	Waverley Old Boys	Waverley Old Boys	Dunbar Rovers
AAM Division 07 (Sat) 2020	Easts	UNSW Blazers	Easts
AAM Division 08 2020	Redfern Raiders	Redfern Raiders	South East Eagles
AAM Division 09 2020	Queens Park	Queens Park	Waverley Old Boys
O35 Championship	Dunbar Rovers	Glebe Wanderers	Dunbar Rovers
035 Division 02 2020	Coogee United B	Coogee United B	Queens Park
O45 Championship	Dunbar Rovers A	Dunbar Rovers A	Pagewood Botany A
O45 Division 02 2020	Maccabi Hakoah	Lokomotiv Cove	Maccabi Hakoah

# **Men's Premier League First Grade**

Pos	Team	Р	W	D	L	FF	FA	For	Agst	GD	PTS
1	Glebe Wanderers Men's PL First Grade	20	14	3	3	0	0	48	19	29	45
2	Coogee United Men's PL First Grade	20	14	3	3	0	0	45	18	27	45
3	Dunbar Rovers Men's PL First Grade	20	13	2	5	0	0	47	34	13	41
4	Glebe Gorillas Men's PL First Grade	20	11	2	7	0	0	40	25	15	35
5	Lokomotiv Cove Men's PL First Grade	19	9	3	7	0	0	28	35	-7	30
6	Waverley Old Boys Men's PL First Grade	19	8	3	8	0	0	37	29	8	27
7	Randwick City Men's PL First Grade	20	7	4	9	0	0	31	35	-4	25
8	Maroubra United Men's PL First Grade	19	7	2	10	0	0	26	46	-20	23
9	Sydney CBD Men's PL First Grade	19	5	0	14	0	0	29	47	-18	15
10	Phoenix Men's PL First Grade	19	4	0	15	0	0	20	37	-17	12
11	Pagewood Botany Men's PL First Grade	19	3	2	14	0	0	17	43	-26	11

# Men's Premier League Reserve Grade

Pos	Team	Р	W	D	L	FF	FA	For	Agst	GD	PTS
1	Phoenix Men's PL Reserve Grade	20	14	4	2	0	0	55	22	33	46
2	Glebe Wanderers Men's PL Reserve Grade	20	14	4	2	0	0	58	26	32	46
3	Coogee United Men's PL Reserve Grade	19	11	4	3	1	0	44	20	24	40
4	Dunbar Rovers Men's PL Reserve Grade	19	10	3	6	0	0	42	22	20	33
5	Waverley Old Boys Men's PL Reserve Grade	19	9	4	6	0	0	45	35	10	31
6	Glebe Gorillas Men's PL Reserve Grade	19	8	6	5	0	0	30	23	7	30
7	Randwick City Men's PL Reserve Grade	19	9	2	8	0	0	32	26	6	29
8	Sydney CBD Men's PL Reserve Grade	19	4	3	12	0	0	26	59	-33	15
9	Maroubra United Men's PL Reserve Grade	19	3	3	13	0	0	22	53	-31	12
10	Lokomotiv Cove Men's PL Reserve Grade	19	3	1	14	0	1	17	46	-29	10
11	Pagewood Botany Men's PL Reserve Grade	20	2	2	16	0	0	20	56	-36	8

# Men's Division 1 (Sat)

Pos	Team	Р	W	D	L	FF	FA	For	Agst	GD	PTS
1	Queens Park AAM1 (Sat)	14	12	1	1	0	0	39	20	19	37
2	Heffron Hawks AAM1 (Sat)	14	7	2	5	0	0	33	23	10	23
3	Maroubra United AAM1 (Sat)	14	7	0	7	0	0	28	27	1	21
4	Sydney Uni AAM1 (Sat)	14	7	0	7	0	0	21	27	-6	21
5	Redfern Raiders AAM1 (Sat)	14	6	2	6	0	0	22	25	-3	20
6	Maccabi Hakoah AAM1 (Sat)	14	4	7	3	0	0	28	24	4	19
7	Dunbar Rovers AAM1 (Sat)	14	3	2	9	0	0	23	29	-6	11
8	Easts AAM1 (Sat) White	14	2	2	10	0	0	13	32	-19	8

# Men's Division 3 (Sat)

	TO DIVIDION O (Out)										
Pos	Team	Р	W	D	L	FF	FA	For	Agst	GD	PTS
1	Queens Park FC AAM3 (Sat)	13	10	2	1	0	0	42	9	33	32
2	Sydney CBD AAM3 (Sat)	13	7	5	1	0	0	39	24	15	26
3	Easts FC AAM3 (Sat) Black	13	8	2	3	0	0	22	12	10	26
4	Easts FC AAM3 (Sat) Blue	13	6	4	3	0	0	26	15	11	22
5	Dunbar Rovers AAM3 (Sat)	13	5	1	7	0	0	28	33	-5	16
6	UNSW AAM3 (Sat) Alan	14	5	1	8	0	0	25	42	-17	16
7	Mascot Kings AAM3 (Sat)	14	3	3	8	0	0	20	32	-12	12
8	Maroubra United AAM3 (Sat) Bees	13	2	3	8	0	0	17	33	-16	9
9	Sydney Uni FC AAM3 (Sat)	14	2	3	9	0	0	23	42	-19	9

## Men's Division 5 (Sat)

Pos	Team	P	W	D	L	FF	FA	For	Agst	GD	PTS
1	Queens Park FC AAM5 (Sat)	14	11	1	2	0	0	34	11	23	34
2	Maroubra United AAM5 (Sat) Gold	14	8	4	2	0	0	42	27	15	28
3	UNSW AAM5 (Sat) Classic	14	7	2	5	0	0	44	43	1	23
4	Sydney CBD AAM5 (Sat)	14	6	1	6	1	0	39	28	11	22
5	Mascot Kings AAM5 (Sat)	14	5	1	7	0	1	33	32	1	16
6	Dunbar Rovers AAM5 (Sat)	14	4	4	6	0	0	27	35	-8	16
7	Maroubra United AAM5 (Sat) Green	14	3	3	8	0	0	25	34	-9	12
8	Easts FC AAM5 (Sat) Red	14	2	2	10	0	0	17	48	-31	8

#### Men's Division 7 (Sat)

Pos	Team	Р	W	D	L	FF	FA	For	Agst	GD	PTS
1	Easts FC AAM7 (Sat) Orange	14	7	4	3	0	0	35	18	17	25
2	UNSW FC AAM7 (Sat)	14	7	4	2	0	1	29	14	15	25
3	Sydney Uni FC AAM7 (Sat) B	14	8	1	5	0	0	24	25	-1	25
4	Easts FC AAM7 (Sat) Green	14	5	6	2	1	0	26	17	9	24
5	Maroubra United AAM7 (Sat)	14	6	3	5	0	0	31	29	2	21
6	Mascot Kings AAM7 (Sat)	14	5	0	9	0	0	29	48	-19	15
7	Sydney Uni FC AAM7 (Sat) A	14	3	4	7	0	0	30	35	-5	13
8	Heffron Hawks AAM7 (Sat)	14	2	2	10	0	0	24	39	-15	8

# **Men's Division 1**

Pos	Team	Р	W	D	L	FF	FA	For	Agst	GD	PTS
1	South East Eagles AAM1	14	11	2	1	0	0	38	12	26	35
2	Coogee United AAM1	14	10	2	2	0	0	48	16	32	32
3	UNSW AAM1	14	8	2	4	0	0	37	29	8	26
4	Dunbar Rovers AAM1 A	14	5	3	6	0	0	30	22	8	18
5	Maccabi Hakoah AAM1	14	4	4	6	0	0	21	28	-7	16
6	Dunbar Rovers AAM1 B	14	4	4	6	0	0	21	32	-11	16
7	Waverley Old Boys AAM1	14	3	3	8	0	0	20	49	-29	12
8	Redfern Raiders AAM1	14	1	0	13	0	0	18	45	-27	3

# Men's Division 2

Pos	Team	Р	W	D	L	FF	FA	For	Agst	GD	PTS
1	Coogee United AAM2	14	11	1	2	0	0	46	17	29	34
2	UNSW FC AAM2	14	10	3	1	0	0	49	18	31	33
3	Barnstoneworth AAM2	14	7	2	5	0	0	28	24	4	23
4	Maccabi Hakoah AAM2 A	14	5	3	6	0	0	29	28	1	18
5	Queens Park FC AAM2 Mud-Crabs	14	5	1	8	0	0	18	37	-19	16
6	Dunbar Rovers AAM2	14	5	0	8	0	1	21	26	-5	15
7	Maroubra United AAM2	14	3	0	9	2	0	24	34	-10	15
8	Maccabi Hakoah AAM2 B	14	2	2	9	0	1	19	44	-25	8

## **Men's Division 3**

Pos	Team	Р	W	D	L	FF	FA	For	Agst	GD	PTS
1	Waverley Old Boys AAM3	14	11	1	1	1	0	47	13	34	37
2	Coogee United FC AAM3	14	9	3	1	1	0	58	11	47	33
3	Dunbar Rovers AAM3	14	7	2	4	1	0	51	20	31	26
4	Queens Park FC AAM3	14	3	4	6	1	0	19	31	-12	16
5	Heffron Hawks AAM3	14	4	4	6	0	0	17	29	-12	16
6	Randwick City AAM3	14	4	2	7	0	1	17	30	-13	14
7	Redfern Raiders AAM3	14	2	2	9	0	1	13	50	-37	8
8	Easts FC AAM3	14	1	4	7	0	2	12	38	-26	7

#### Men's Division 4

Pos	Team	Р	W	D	L	FF	FA	For	Agst	GD	PTS
1	Coogee United FC AAM4 A	14	10	3	1	0	0	54	11	43	33
2	Dunbar Rovers AAM4	14	10	2	1	0	1	43	13	30	32
3	Coogee United FC AAM4 B	14	8	1	4	1	0	29	19	10	28
4	Randwick City AAM4	14	5	4	5	0	0	23	28	-5	19
5	UNSW AAM4	14	5	2	7	0	0	28	31	-3	17
6	Waverley Old Boys AAM4	14	4	3	7	0	0	33	34	-1	15
7	Lokomotiv Cove AAM4	14	2	2	10	0	0	14	54	-40	8
8	Sydney Uni FC AAM4	14	2	1	11	0	0	20	51	-31	7

## **Men's Division 5**

Pos	Team	Р	W	D	L	FF	FA	For	Agst	GD	PTS
1	Lokomotiv Cove AAM5 A	14	9	3	2	0	0	45	30	15	30
2	Lions FC AAM5	14	7	2	5	0	0	25	25	0	23
3	Lokomotiv Cove AAM5 B	14	7	1	6	0	0	32	28	4	22
4	Queens Park FC AAM5	14	6	2	6	0	0	33	32	1	20
5	UNSW AAM5	14	5	3	6	0	0	29	33	-4	18
6	Waverley Old Boys AAM5	14	5	2	7	0	0	28	29	-1	17
7	Heffron Hawks AAM5	14	5	1	7	0	1	32	35	-3	16
8	Pagewood Botany FC AAM5	14	2	4	7	1	0	27	36	-9	13

# Men's Division 6

Pos	Team	Р	W	D	L	FF	FA	For	Agst	GD	PTS
1	Randwick City AAM6	14	12	0	2	0	0	53	21	32	36
2	Sydney Uni FC AAM6	14	9	2	3	0	0	48	19	29	29
3	Queens Park FC AAM6	14	8	3	3	0	0	33	18	15	27
4	Redfern Raiders AAM6	14	7	3	4	0	0	33	28	5	24
5	UNSW AAM6 A	14	5	2	7	0	0	31	49	-18	17
6	Kytherians AAM6	14	3	3	8	0	0	25	38	-13	12
7	Coogee United FC AAM6	14	3	1	10	0	0	18	33	-15	10
8	Lions FC AAM6	14	2	0	12	0	0	15	50	-35	6

## **Men's Division 7**

Pos	Team	Р	W	D	L	FF	FA	For	Agst	GD	PTS
1	Waverley Old Boys AAM7	14	8	2	3	1	0	44	21	23	29
2	South East Eagles AAM7	12	7	2	3	0	0	28	19	9	23
3	Dunbar Rovers AAM7	14	7	2	5	0	0	36	31	5	23
4	Queens Park FC AAM7	14	6	2	6	0	0	39	32	7	20
5	Pagewood Botany FC AAM7	13	5	4	4	0	0	25	26	-1	19
6	Lokomotiv Cove AAM7	14	5	2	7	0	0	23	34	-11	17
7	Mascot Kings AAM7	13	3	2	7	0	1	22	35	-13	11
8	Maroubra United AAM7	14	2	4	8	0	0	17	33	-16	10

#### **Men's Division 8**

Pos	Team	Р	W	D	L	FF	FA	For	Agst	GD	PTS
1	Redfern Raiders AAM8	14	10	3	1	0	0	45	10	35	33
2	South East Eagles AAM8	14	9	2	3	0	0	32	14	18	29
3	Maroubra United AAM8 Green	14	9	2	3	0	0	28	19	9	29
4	Lokomotiv Cove AAM8	14	6	3	5	0	0	36	43	-7	21
5	Pagewood Botany FC AAM8	14	5	3	6	0	0	28	27	1	18
6	Queens Park FC AAM8	14	4	2	8	0	0	21	37	-16	14
7	Maroubra United AAM8 Gold	14	2	2	10	0	0	14	34	-20	8
8	Heffron Hawks AAM8	14	2	1	11	0	0	11	31	-20	7

## **Men's Division 9**

Pos	Team	Р	W	D	L	FF	FA	For	Agst	GD	PTS
1	Queens Park AAM9	14	11	1	2	0	0	70	29	41	34
2	Waverley Old Boys AAM9	14	9	2	3	0	0	48	25	23	29
3	South East Eagles AAM9	14	8	2	4	0	0	44	37	7	26
4	Maroubra United AAM9	14	5	4	5	0	0	27	31	-4	19
5	Lokomotiv Cove AAM9 B	14	5	3	6	0	0	40	42	-2	18
6	Lokomotiv Cove AAM9 A	14	6	0	8	0	0	31	44	-13	18
7	UNSW AAM9	14	2	2	10	0	0	16	41	-25	8
8	Dunbar Rovers AAM9	14	2	2	10	0	0	23	50	-27	8

# 035 Championship

Pos	Team	Р	W	D	L	FF	FA	For	Agst	GD	PTS
1	Dunbar Rovers O35 A Champ	12	9	1	1	1	0	33	9	24	31
2	Glebe Wanderers O35 Champ	12	7	2	2	1	0	21	10	11	26
3	UNSW 035 Champ	12	5	1	6	0	0	29	34	-5	16
4	Pagewood Botany O35 Champ	12	4	2	6	0	0	21	23	-2	14
5	South East Eagles O35 Champ	12	4	1	6	0	1	17	20	-3	13
6	Coogee United O35 A Champ	12	3	0	8	1	0	19	22	-3	12
7	Lokomotiv Cove O35 Champ	12	1	5	4	0	2	12	25	-13	8

#### 035 Division 2

Pos	Team	Р	W	D	L	FF	FG	F	Α	GD	PTS
1	Coogee United O35 B Div 2	15	10	3	2	0	0	34	13	21	33
2	Queens Park O35 Div 2	15	9	2	4	0	0	34	15	19	29
3	Coogee United O35 C Div 2	15	8	4	3	0	0	31	21	10	28
4	Waverley Old Boys O35 Div 2	15	4	4	7	0	0	32	35	-3	16
5	Maroubra United O35 Div 2	15	3	4	8	0	0	20	28	-8	13
6	Dunbar Rovers O35 B Div 2	15	1	3	11	0	0	16	55	-39	6

#### 045 Championship

Pos	Team	Р	W	D	L	FF	FG	F	Α	GD	PTS
1	Dunbar Rovers O45 A CHAMP	14	12	2	0	0	0	67	5	62	38
2	Pagewood Botany FC 045 A CHAMP	14	12	2	0	0	0	72	12	60	38
3	Maroubra United O45 Green CHAMP	14	8	2	4	0	0	34	21	13	26
4	Mascot Kings O45 CHAMP	14	6	1	7	0	0	29	55	-26	19
5	Easts FC 045 CHAMP	14	3	2	8	1	0	21	42	-21	14
6	Pagewood Botany FC 045 B CHAMP	14	4	1	9	0	0	21	40	-19	13
7	Coogee United FC O45 A CHAMP	14	2	1	10	0	1	16	48	-32	7
8	Redfern Raiders O45 Champ	14	2	1	11	0	0	21	55	-34	7

# 045 Division 2

Pos	Team	Р	W	D	L	FF	FG	F	Α	GD	PTS
1	Maccabi Hakoah O45 Div 2	14	9	4	1	0	0	31	19	12	31
2	Lokomotiv Cove O45 Div 2	14	9	3	2	0	0	37	19	18	30
3	Redfern Raiders O45 Div 2	14	7	3	3	1	0	37	24	13	27
4	Dunbar Rovers O45 B Div 2	14	6	3	5	0	0	25	23	2	21
5	Queens Park O45 Div 2	14	5	3	5	0	1	24	24	0	18
6	Maroubra United Gold O45 Div 2	14	3	3	8	0	0	28	38	-10	12
7	Pagewood Botany C O45 Div 2	14	2	4	8	0	0	18	27	-9	10
8	Randwick City O45 Div 2	14	2	1	11	0	0	12	35	-23	7

# 035 Championship ESFA Men's Cup - Pool 1

Pos	Team	Р	W	D	L	FF	FG	F	Α	GD	PTS
1	Dunbar Rovers O35 A Champ - (POOL 1)	2	1	1	0	0	0	2	1	1	4
2	Glebe Wanderers O35 Champ - (POOL 1)	2	1	0	1	0	0	1	1	0	3
3	UNSW 035 Champ - (POOL 1)	2	0	1	1	0	0	1	2	-1	1

# 035 Championship ESFA Men's Cup - Pool 2

Pos	Team	Р	W	D	L	FF	FG	F	Α	GD	PTS
1	Redfern Raiders AAM8	19	14	2	3	0	0	69	21	48	44
2	Maroubra United AAM8	19	12	4	3	0	0	46	26	20	40
3	Pagewood Botany FC AAM8	19	10	1	6	2	0	50	29	21	37

# 2020 PREMIERS AND LEAGUE CHAMPIONS - WOMEN

Competition Name	Premiers	Champions	Runners-Up
Women's Premier League 2020	Coogee United	Coogee United	Waverley Old Boys
AAW Division 02 2020	Coogee United	Coogee United	Lokomotiv Cove
AAW Division 03 2020	Easts	Sydney Uni	Easts
AAW Division 04 2020	Heffron Hawks	Heffron Hawks	Coogee United
AAW Division 05 2020	Queens Park	Queens Park	UNSW

Women's Premier League

Pos	Team	Р	W	D	L	FF	FA	For	Agst	GD	PTS
1	Coogee United WPL	12	12	0	0	0	0	46	5	41	36
2	Waverley Old Boys WPL	12	9	1	2	0	0	32	8	24	28
3	Sydney Uni WPL	12	6	1	5	0	0	23	12	11	19
4	Randwick City WPL	12	5	1	6	0	0	24	15	9	16
5	Dunbar Rovers WPL	12	5	1	6	0	0	24	20	4	16
6	Maroubra United WPL	12	3	0	9	0	0	17	36	-19	9
7	Pagewood Botany WPL	12	0	0	12	0	0	3	73	-70	0

## Women's Division 2

Pos	Team	Р	W	D	L	FF	FA	For	Agst	GD	PTS
1	Coogee United AAW2	14	10	0	3	1	0	40	15	25	33
2	Lokomotiv Cove AAW2	14	10	1	3	0	0	30	18	12	31
3	Easts FC AAW2	14	10	0	4	0	0	33	17	16	30
4	Dunbar Rovers AAW2	14	8	2	4	0	0	22	18	4	26
5	Queens Park AAW2	14	5	2	7	0	0	21	21	0	17
6	Waverley Old Boys AAW2	14	5	2	7	0	0	18	18	0	17
7	Pagewood Botany AAW2	14	0	2	11	1	0	10	41	-31	5
8	Sydney Uni AAW2	14	1	1	10	0	2	11	31	-20	4

## Women's Division 3

Pos	Team	Р	W	D	L	FF	FA	For	Agst	GD	PTS
1	Easts FC AAW3	14	9	2	2	1	0	56	13	43	32
2	Sydney Uni AAW3	14	10	2	2	0	0	31	9	22	32
3	Coogee United AAW3	14	9	4	1	0	0	34	8	26	31
4	Glebe Wanderers AAW3	14	7	2	4	1	0	25	13	12	26
5	Lions AAW3	14	6	3	4	0	1	25	19	6	21
6	Queens Park AAW3	14	5	0	8	0	1	22	30	-8	15
7	Maroubra United AAW3	14	2	2	10	0	0	13	39	-26	8
8	Randwick City AAW3	14	1	0	13	0	0	8	48	-40	3

# Women's Division 4

Pos	Team	Р	W	D	L	FF	FA	For	Agst	GD	PTS
1	Heffron Hawks AAW4	15	11	1	3	0	0	42	12	30	34
2	Coogee United AAW4	15	9	2	4	0	0	41	20	21	29
3	South East Eagles AAW4	15	8	2	5	0	0	31	27	4	26
4	Mascot Kings AAW4	15	6	2	7	0	0	22	21	1	20
5	Waverley Old Boys AAW4	15	2	2	11	0	0	11	37	-26	8
6	Lokomotiv Cove AAW4	15	0	2	9	0	0	10	49	-39	6

## Women's Division 5

Pos	Team	Р	W	D	L	FF	FA	For	Agst	GD	PTS
1	Queens Park AAW5	15	12	1	2	0	0	40	10	30	37
2	UNSW AAW5	15	10	0	5	0	0	28	16	12	30
3	South East Eagles AAW5	15	8	2	5	0	0	32	13	19	26
4	Easts AAW5	15	7	3	5	0	0	31	21	10	24
5	Coogee United AAW5	15	3	1	11	0	0	12	35	-23	10
6	Maroubra United AAW5	15	1	1	13	0	0	9	57	-48	4

# WPL ESFA Women's Cup - Pool 1

Pos	Team	Р	W	D	L	FF	FA	For	Agst	GD	PTS
1	Coogee United WPL - (POOL 1)	2	2	0	0	0	0	6	2	4	6
2	Waverley Old Boys WPL - (POOL 1)	2	1	0	1	0	0	4	5	-1	3
3	Sydney Uni WPL - (POOL 1)	2	0	0	2	0	0	1	4	-3	0

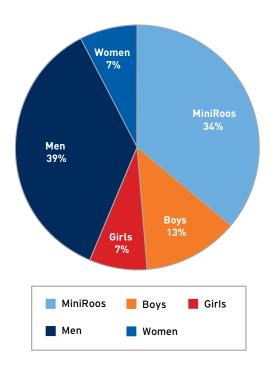
## WPL ESFA Women's Cup - Pool 2

Pos	Team	Р	W	D	L	FF	FA	For	Agst	GD	PTS
1	Randwick City WPL - (POOL 2)	2	1	1	0	0	0	4	1	3	4
2	Dunbar Rovers WPL - (POOL 2)	2	1	1	0	0	0	4	3	1	4
3	Maroubra United WPL - (POOL 2)	2	0	0	2	0	0	10	6	4	0

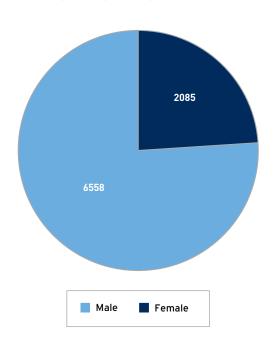


# **ASSOCIATION STATISTICS**

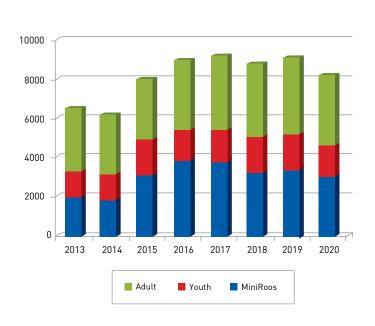
#### PARTICIPATION BY LEAGUE COUNCIL 2020



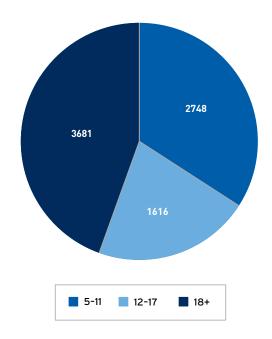
#### **PARTICIPATION BY GENDER**



#### **PARTICIPATION BY SEASON**

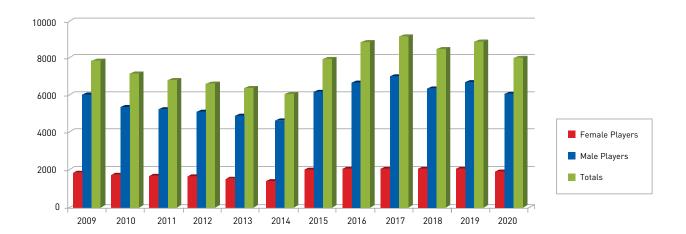


#### **PARTICIPATION BY AGE CATEGORY**



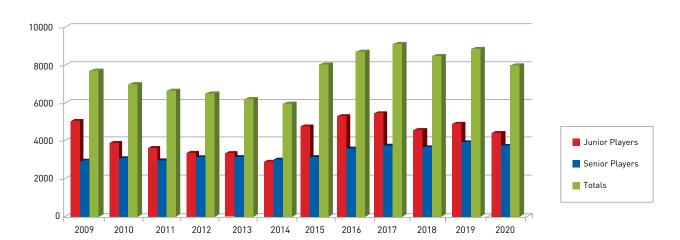
## **PLAYER STATISTICS**

#### **MALE VS FEMALE**



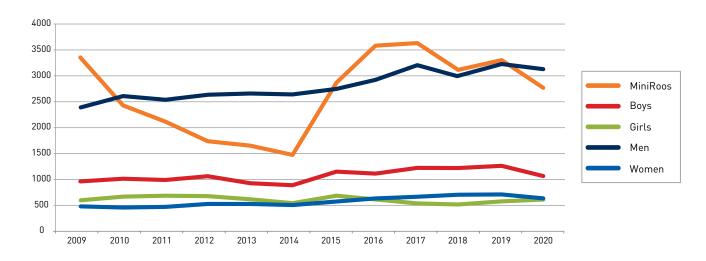
## **PLAYER STATISTICS**

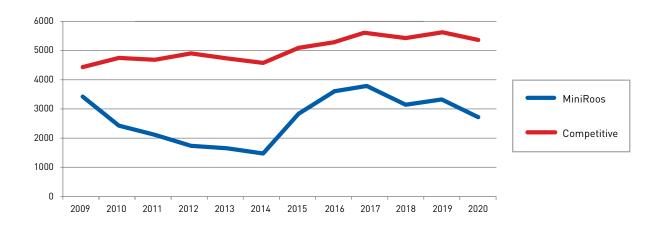
#### **JUNIOR VS SENIOR**



#### **PARTICIPANTS**

## 2009 TO 2020











The Board and staff of the Eastern Suburbs Football Association wish to thank our various and valuable partners for their support in developing the world game in the Eastern Suburbs.

#### **Principal Partner:**



#### **Partners:**

**Deploy Football** Sydney FC Ultra Football Bank of Sydney

#### Special Thanks:

Randwick City Council, Centennial Park and Moore Park Trust, Bayside Council, Municipality of Woollahra, Waverley Municipal Council, City of Sydney Council, Sydney FC, Federal Member for Kingsford Smith: Matt Thistlethwaite Federal Member for Sydney: Tanya Plibersek, Federal Member for Wentworth: Dave Sharma MP, State Member for Coogee: Dr. Marjorie O'Neill, State Member for Maroubra: Michael Daley, Mayor of City of Randwick: Cr. Danny Said, Mayor of Waverley Council: Cr. Paula Masselos, Mayor of Woollahra Municipal Council: Cr. Susan Wynne

#### **Photo Credits:**

AH Imagery, MickG Photography, Peter Dovgan, JM Photography, Dunbar Rovers, Mascot Kings, Heffron Hawks, Pagewood Botany.

Cover photo: AH Imagery